

International Journal of Plant & Soil Science

Volume 36, Issue 8, Page 746-765, 2024; Article no.IJPSS.120818 ISSN: 2320-7035

Enhancing Wheat Growth on Calcareous, Sandy, and Clay Soils through Farmyard Manure and *Spirulina* Extract Applications for Sustainable Agriculture

Ibrahim El-Akhdar ^{a*}, Mahmoud. A. Shabana ^a, Kholoud A. El-Naqma ^a and Tarek Alshaal ^{b,c}

^a Soils, Water and Environment Research Institute, Agricultural Research Center (ARC), Giza, 12112, Egypt.

 ^b Department of Applied Plant Biology, Faculty of Agricultural and Food Sciences and Environmental Management, University of Debrecen, Böszörményi str. 138, 4032 Debrecen, Hungary.
 ^c Soil and Water Science Department, Faculty of Agriculture, Kafrelsheikh University, Kafr El-Sheikh 33516, Egypt.

Authors' contributions

This work was carried out in collaboration among all authors. All authors read and approved the final manuscript.

Article Information

DOI: https://doi.org/10.9734/ijpss/2024/v36i84904

Open Peer Review History:

This journal follows the Advanced Open Peer Review policy. Identity of the Reviewers, Editor(s) and additional Reviewers, peer review comments, different versions of the manuscript, comments of the editors, etc are available here: https://www.sdiarticle5.com/review-history/120818

Original Research Article

Received: 02/06/2024 Accepted: 05/08/2024 Published: 09/08/2024

ABSTRACT

The main objective of this investigation was to boost wheat productivity by reinforce calcareous, sandy and clay soils properties, i.e., some physical and chemical properties of the study soils using organic farmyard manure and *Spirulina platensis* extract (SPE) for achieving the sustainable

*Corresponding author: E-mail: dr.elakhdar@yahoo.com;

Cite as: El-Akhdar, Ibrahim, Mahmoud. A. Shabana, Kholoud A. El-Naqma, and Tarek Alshaal. 2024. "Enhancing Wheat Growth on Calcareous, Sandy, and Clay Soils through Farmyard Manure and Spirulina Extract Applications for Sustainable Agriculture". International Journal of Plant & Soil Science 36 (8):746-65. https://doi.org/10.9734/ijpss/2024/v36i84904.

agriculture aspect. The field experiments conducted in Kafr El-Sheikh and El-Behera Governorates. Egypt. Yield of wheat crop, concentrations of macronutrient in grains and straw as well as total microbial count were determined. Application of organic farmyard manure (FYM) significantly improved the hydro-physical properties of tested soils, i.e., Bulk density (Mg m⁻³), Total porosity (%), EC dS.m⁻¹, pH, organic matter, SAR, Cations (Na⁺, K⁺, Ca⁺⁺, and Mg⁺⁺ meqL⁻¹), Anions (CO³=, HCO3-, Cl and SO4= meqL-1) and chemical available macronutrient (NPK) compared to control (minerals fertilizer) in the cultivated soils during 2022 and 2023 seasons. Also, Application of Farmyard Manure (FYM), with rate of 10-ton ha⁻¹ and foliar with SPE consisted of 2.4 L during the vegetative growth stages of wheat alone or together improved the yield content of grains and straw of wheat as well as concentrations of N, P, K and protein content during two separated seasons with all soil types under studied. Clay soil had the best effect with the treatments compared with minerals applied where the calcareous soil came in the second-order while the sandy soil came in the last order. Clay soil with the great number of total count. Also, results showed that clay soil was the best effected with FYM application compared with other soils. Thus, on a long- term, these treatments can replace partially N, P and K mineral fertilizers, which reduce production costs and conserve the environment from chemical pollution hazards on human and animal health. Also, will enhance soil propertied and wheat productivity in clay, calcareous and sandy soils.

Keywords: FYM; SPE; soil properties; grain yield; microbial community.

1. INTRODUCTION

There can be no longer any question about the significance of sustainable agriculture; it is at the core of a new social contract between society and its farmers. However, putting sustainability into practice is still a challenge. In many agricultural contexts, sustainability has not yet been putted into practice [1]. The practice of agriculture that aims to maximize knowledge and technology in order to ensure the long-term stability of the agricultural enterprise is known as sustainable agriculture. It is accomplished through methods for enhancing the soil and sources of soil fertility [2]. A significant portion of the North Coastal region of Africa covered in calcareous soils. Calcareous soils, which contain significant levels of calcium carbonate, have an impact on both physical and chemical soil characteristics that are important for plant growth, such as soil-water relationships and soil crusting. In Egypt, calcareous soils are common. According to Noufal et al. [3], the main issues with these soils were related to one or more of the following: high pH, inadequate texture and structure, very little organic matter, the distracting effect of some micronutrient availability, low moisture content, and low hydraulic conductivity. Egypt is dealing with a noticeable decline in the old Nile's productive agricultural soils.

One of the northwestern coastal regions is Egypt and around 0.65 million feddans are calcareous [4]. Due to its significant potential and position. A lot of work has been put into assessing Egypt's agricultural potential to supply the country's rapidly growing population with food. Plants have reduced fertility in calcareous soils where CaCO₃ predominates and pH is high. In addition, sandy soils in Eqypt cover more than 70% of the entire land area. When compared to other desert soils, most of these soils were reclaimed at a low cost. Furthermore, these soils are better suited to many economically important crops such as wheat, barley, and maize. Furthermore, such soils were found within or near the Nile River Valley [5]. For the majority of people on earth, wheat (Triticumae stivum L.), is regarded as the most crucial and strategically essential cereal crop. In Egypt, wheat is the most significant and strategically significant crops, only approximately thirty percent of the country's needs was met by its production. One method of enhancing wheat yield, especially in newly reclaimed regions, is the careful application of organic wastes.

Wheat accounts for around 10% of total agricultural production in Egypt and over 20% of total agricultural imports [6]. Wheat has increased its proportion of winter-farmed area from 41 to 47%, however cultivation is limited to a narrow stretch along the Nile Valley [7]. Egypt's wheat production was expected to reach 9 million metric tonnes in 2021, up 1.12% from previous years [8], As a result, more than six million tonnes of imports are required each year. As part of a trial to enhance wheat-growing area and reduce reliance on wheat imports. As a result, initiatives had made to raise the cultivated area in Egypt by one or more of the following approaches should take. The first is to increase wheat cultivation in both old and newly reclaimed

soils. The second method is to cultivate resistant cultivars (plant certified must-free seed), which is regarded the most cost-effective and successful method of disease control. The third method is to improve agricultural practices, such as the quantity of time, irrigation, and chemical fertilization [9]. According to FAO [8], wheat is Egypt's most significant grain and its single greatest crop in terms of area. It offers roughly 55% of the carbs and 20% of the food calories consumed globally, making it the most significant staple meal for about two billion people. Wheat is cultivated in a variety of climatic circumstances and outperforms all other grain crops in terms of productivity and acreage [10]. Wheat is cultivated in a variety of climatic circumstances and outperforms all other grain crops in terms of productivity and acreage [10]. The majority of the recently reclaimed land in Egypt's deserts has sandy soil, which presents significant farming challenges. Both in terms of organic matter concentration and fertility, sandy soils are highly deficient. On the other hand, organic materials are abundant and reach enormous proportions every day. Examples include crop residues, farmyard manure, industrial wastes (filter mud), etc.

Farmyard manure is an important component of the nutrients cycle in agricultural ecosystems. FYM played a crucial role in the continual supply of well-balanced nutrient meals to crops. According to Kumari et al. [11], FYM application at rates of 2 or 3% to sandy soil after maize harvesting reduced pН and EC values marginally. Several studies have confirmed organic amendments' roles as an improving agent. The reasonable use of organic materials as amendments has an enormous effect on the improvement of soil physical and chemical properties, as well as nutrient status. Seddik et al. [12] discovered that organic manure and natural minerals boosted the N, P, and K contents of examined plant sections as well as yield components in both tomato and pea plants. When treated frequently over multiple seasons, farmyard manure improves the soil pH of moderately acidic soils. It contains a lot of K and N. As a result, the use of FYM alone or in combination with fertilizers expected to steadily improve and sustain soil productivity over time [13].

Microalgae biostimulants are utilized in small amounts along with inorganic fertilizers to enhance crop growth and production (Tandon 2019), [14], most probably by enhancing

chlorophyll content, antioxidants, metabolism, and the shelf life of harvested products [15,16]. photosynthetic blue-green microalgae. The Spirulina platensis, is a biostimulant with high nutritional value and thus has been commercially used as a biofertilizer [17]. S. platensis extract (SPE) has been identified as a potential biofertilizer that can be used as a foliar application during the vegetative growth stages of various crops such as maize, barley, cotton, tomato, oats, lettuce, chili pepper, and sugarcane [18,15]. SPE is abundant in osmoprotectants and antioxidants, such as salicylic acid, GSH, proline, AsA, a-TOC, soluble sugars, selenium, and vitamins (e.g., A, B, and E). Furthermore, it is in phytoormones (e.g., cytokinins, rich gibberellins, and auxins) and nutrients that support plant growth and production [19]. It also contains amino acids, which play significant roles in stress relief, HMs and toxin detoxification, chlorophyll and vitamin biosynthesis, nutrient uptake, translocation, and metabolism [20,21]. Amino acids also maintain the protein structure required for cell division and growth stimulation [22,23]. Previous studies on the SPE used under salinity stress have been reported [18,24,25] [26]. Concurrently, foliar application of Spirulina (Spirulina platensis), a type of blue-green algae, has garnered interest for its potential to enhance plant growth and productivity through its rich nutrient content and growth-promoting properties [27]. Spirulina, renowned for its high protein content, vitamins, and antioxidants, offers a natural solution to enhance plant growth and resilience to environmental stressors [28].

The main objective of this investigation was to boost wheat productivity by reinforce calcareous, sandy and clay soils properties, i.e., some physical and chemical properties of the study soils using organic farmyard manure and *Spirulina platensis* extract for achieving the sustainable agriculture aspect during the two successive seasons 2021-2022 and 2022-2023.

2. MATERIALS AND METHODS

A field experiment was conducted under split plot experimental design (with three replicates) to assess the performance and productivity of wheat plants grown in various soil types (as main factor), including clay, sandy and calcareous. Concurrently, the study aimed to evaluate the effects of four treatments (as sub main factor), including T_1 : Control (no treatment), T_2 : Addition of farmyard manure (FYM) to the soil, T_3 : Foliar application of spirulina (SP), and T_4 : Combined treatment (FYM+SP), on selected soil properties and wheat performance.

2.1 Experimental Site

Field experiments were carried out across two successive seasons (2021-2022 and 2022-2023) at private farms situated in Baltim and Elhamoul within the Kafr El-Sheikh governorate, Egypt, as well as in the Badr region of the Elbehara governorate, Egypt.

2.2 Soil Sampling

Soil samples were collected from various locations Kafr El-Sheikh Governorate. in including Baltim sandy soil and Elhamoul clay soil, as well as from Elbehara Governorate, where the Badr region represented the calcareous soil. Samples were collected at three depths: 0-15 cm, 15-30 cm, and 30-45 cm for further study. The collected soil samples were air-dried, crushed, and sieved through a 2 mm sieve before undergoing chemical analysis. The soil characteristics are detailed in Tables 1 and 2.

2.3 Preparation of the Experimental Materials

2.3.1 Farmyard manure (FYM)

The farmyard manure utilized in the experiment during both studied seasons was sourced from a private animal farm. Table 4 presents some of the chemical properties of the farmyard manure used in the experiment.

2.3.2 Spirulina (Spirulina platensis)

It was kindly supplied from microbiology department, Soils, Water and Environment Research Institute, Agricultural Research Center, Sakha Agriculture Research Station, Kafr El-Sheikh, Egypt. Spirulina platensis extract was obtained as follows; Two grams of dry powder from the S. platensis extract was added into one liter of deionized water, regularly mixed for fifteen minutes, and autoclaved at 121 °C for 60 min [29]. The warm extract was purified using Whatman No. 40 filter paper from Sigma-Aldrich (Merck KGaA, Darmstadt, Germany) and stored at -4 °C until additional analysis. Spirulina extract contains eighteen amino acids (%): alanine 2.62; arginine 1.96; aspartic 3.4; cysteine 1.71; glutamic acid 3.82; glycine 1.82; histidine 0.45; isoleucine 1.59; leucine 2.55; lysine 1.35; methionine 1.05; phenylalanine 1.77; proline

1.17; serine 1.22; tryptophan 1.70; threonine 2.66; tyrosine 1.14; and valine 2.09. Their chemical compositions are as follows: oligosaccharide (3%); alginic acid (5%); phytin growth (0.003%); menthol (5%); natural regulators such as cytokines (0.001%), indole acetic acid (0.0002%), and pepsin (0.02%); and minerals (potassium oxide (18%), phosphorus oxide (5%), N (5%), Ca (1.5%), Zn (0.3%), Fe (2%), and Mn (0.1%)). Spirulina platensis was sprayed after 45 and 60 days of sowing.

2.4 Seeds

Wheat (*Triticum aestivum* L.) grains (Misr 3) were kindly supplied from Field Crop Research Institute, Agricultural Research Center, Department of Cereals, Sakha Agriculture Research Station. Kafr El-Sheikh, Egypt.

2.5 Experimental Setup

Seeds were sown on November 15th in both study seasons. In all plots and under all soil conditions, urea was applied as the nitrogen (N) fertilizer, consisting of two equal doses applied within 45 days of sowing, at a rate of 360 kg ha⁻¹. Farmyard Manure (FYM) was incorporated into the soil under all soil conditions based on the studied treatments, at a rate of 10 tons ha-1 before tillage. The foliar application of spirulina solution, comprising 2.4 liters of Spirulina extract and 250 liters of water ha-1, was conducted at 30 and 50 days after sowing, according to the specific treatments being studied. Additionally, calcium superphosphate was applied as the phosphorus (P) fertilizer (6.6%, P) and potassium sulfate was used as the potassium (K) fertilizer (48% K₂O). Both fertilizers were applied to all treatments during the two experimental seasons at the time of plowing, with rates of 250 kg ha⁻¹ for calcium superphosphate and 120 kg ha⁻¹ for potassium sulfate.

2.6 Harvesting

The harvest took place in the last week of April in both the studied cropping seasons

2.7 Measurements

Three collected sites of the studied soil area were growing with wheat and subjected to the following parameters determination in the two seasons (2021-2022 and 2022-2023); EC (dSm⁻¹), PH, SAR, soil organic matter (%), available soil nitrogen, phosphorus and potassium (mg kg⁻¹), grain and straw yield

Depth	Texture	F.C.	P.W.P	B.D	SAR	ESP %	Total	CaCO ₃ (%)	O.M(%)	Ν	Р	K
(cm)		(%)	(%)	(Mg m⁻³)			porosity (%)		. ,	(mg kg⁻¹)	(mg kg ⁻¹)	(mg kg⁻¹)
Clay soil							• • • •					
0-15	Clayey	44.12	25.18	1.32	9.44	11.24	50.19	2.76	1.23	32.23	9.32	343
15-30	Clayey	41.24	23.42	1.34	10.03	11.92	49.43	2.71	1.21	43.32	9.85	346
30-45	Clayey	40.13	22.75	1.38	11.09	13.12	47.92	3.15	0.96	25.48	9.44	331
Depth(cm)	рН	ECdSm ⁻¹	Na⁺		K⁺		Ca++		Mg ⁺⁺	HCO3 ⁻	Cl	SO4=
	-		meq L ⁻¹									
0-15	8.68	5.26	30.77		0.263		10.99		10.25	2.63	25.53	24.11
15-30	8.75	5.94	34.75		0.297		12.41		11.58	3.32	28.84	26.88
30-45	8.81	6.86	42.47		0.363		15.17		14.16	3.18	35.25	33.74
Sand soil												
Depth	Texture	F.C. (%)	P.W.P(%)	B. D	SAR	ESP%	Total	CaCO₃(%)	O.M(%)	Ν	Р	K
(cm)				(Mg m⁻³)			porosity (%)			(mg kg⁻¹)	(mg kg⁻¹)	(mg kg⁻¹)
0-15	Sandy	15.36	8.36	1.25	7.65	9.11	52.83	1.95	0.62	20.15	5.12	77.32
15-30	Sandy	15.41	8.31	1.26	7.59	9.04	52.45	2.35	0.75	21.62	5.15	77.48
30-45	Sandy	15.44	8.35	1.26	6.98	8.28	52.45	3.65	0.74	18.82	5.44	7746
Depth(cm)	рН	ECdSm ⁻¹	Na⁺		K⁺		Ca ⁺⁺		Mg⁺⁺	HCO₃ ⁻	Cl	SO ₄ =
			meq L ⁻¹									
0-15	8.44	3.41	20.15		0.273		7.13		6.75	11.12	14.47	8.71
15-30	8.41	3.36	19.86		0.269		7.02		6.65	10.24	14.26	9.3
30-45	8.36	2.84	16.78		0.227		5.94		5.62	9.72	12.05	6.79
Calcareous	s soil											
Depth	Texture	F.C. (%)	P.W.P	B. D	SAR	ESP %	Total	CaCO₃ (%)	O.M	Ν	Р	K
(cm)			(%)	(Mg m⁻³)			porosity (%)		(%)	(mg kg⁻¹)	(mg kg⁻¹)	(mg kg⁻¹)
0-15	Sandy loam	15.17	9.11	1.26	7.31	8.69	52.45	16.95	0.95	28.75	5.22	247
15-30	Sandy loam	15.22	9.13	1.27	6.71	7.95	52.08	17.35	0.93	30.62	5.35	248
30-45	Sandy loam	15.31	9.56	1.29	6.99	8.3	51.32	17.65	0.86	24.72	5.24	246
Depth	рН	EC	Na⁺		K⁺		Ca++		Mg⁺⁺	HCO₃ ⁻	Cl ⁻	SO ₄ =
(cm)		dSm⁻¹	meq L ⁻¹									
0-15	8.81	3.11	18.38		0.202		6.5		6.16	8.16	11.36	11.72
15-30	8.77	2.62	15.48		0.17		5.48		5.19	6.13	9.57	10.62
30-45	8.84	2.85	16.84		0.185		5.96		5.64	6.21	10.41	12.01

Table 1. Some chemical characterization of clay, sand and calcareous soils in the experiment

Table 2. Some of the chemical properties of the farmyard manure used

pH 1:10 sus	OM %	N %	C %	C:N	Р%	K %	Mn	Fe	Zn
								ppm	
6.17	47.52	1.48	28.16	19.03	0.95	1.25	135	246	65
6.15	47.54	1.49	27.86	18.7	0.97	1.29	142	252	67

Table 3. Methods and references

Parameters	Methods	References
Soil properties		
EC, dSm ⁻¹	EC meter	Jensen HL [30], Richards [31], Jackson, M. L. [32,33,34],
рН	PH meter	Rynk [35]; Atlas, R. M. [36,37]
Organic matter content (O.M, %)	Walkley and Black method	
Soil-available nitrogen (NH ₄ + NO ₃ ⁻), mg kg ⁻¹	Kjeldahl method	
Soil-available phosphorus, mg kg ⁻¹	Olsen method using spectrophotometer	
Soil-available potassium, mg kg-1	Flame photometer method	
Grain and straw analyses		
Samples digestion	H ₂ SO ₄ +HClO ₄	Peterburgski [38].
Total nitrogen, %	Kjeldahl method	Walinga et al. [39]
total phosphorus, %	Olsen's method using spectrophotometer	
Total potassium, %	Flame photometer method	
Total protein, %	-	AOAC [40]

(kg fed⁻¹) after harvesting. Additionally, the content of N, P, K and protein (%) in both grain and straw were determined according to the stander methods (Table 3). On the other hand, the total count of bacteria was determined by soil extract agar medium according to Allen [41].

2.8. Statistical Analysis

The obtained collected data were subjected to the statistical analysis, using the analysis of variance (ANOVA). The LSD range tests were used to compare the means [42].

3. RESULTS

3.1 Soil Properties at Harvest Stage (EC, pH and SAR)

Data presented in Table 4 illustrate the response of soil properties (EC, pH and SAR) to the various application treatments at the harvest stage during the 2021-2022 and 2022-2023 seasons. Statistical analysis of the data reveals that the clay soil exhibited the highest EC and SAR values under all studied sub-main treatments, followed by the sandy soil and then the calcareous soil. Conversely, concerning pH values, it is evident that the calcareous soil displayed the highest values, followed by the clay soil and then the sandy soil under all studied sub-main treatments. Furthermore, it is observed that EC of Calcareous and sandy soils where decrease with increasing the depth. pH showed different values depending on the depth of the sample and the soil type. Data of the field experiment (seasons 2022-2023) presented in Tables 4 showed EC variation of three soils where, clay soil was the highest value 4.86 dSm⁻ ¹ and Calcareous was the lowest 3.02 dSm⁻¹ at control treatment. Also, application of farmyard manure, spirulina extract and both of them decreased EC of clay, sandy and Calcareous soils in the first and second season compared with control treatment while, the clay soil was significantly affected with 4.12 dSm⁻¹ value. Application of all treatments in the separated seasons decreased EC compared with the value before planted. Table 4 shows the variation pH of the studied soils. Calcareous soil was the high pH value in the control treatment followed by sandy and clay in the first and second season. Sandy soil was the most effected by the four application of treatments compared with pH before planted. Tables 4 shows SAR variation of three soils. The mean value of both seasons of

SAR of clay soil was the highest value 9.06 at all treatments. In addition, the application of farmyard manure, spirulina extract and both of them decreased SAR of clay, sandy and Calcareous soils in the first and second seasons compared with control treatment. The clay soil was significantly effected with 6.345 value compared with other treatments. Application of all treatments in the separated seasons decreased SAR compared with the value before planted.

3.2 Organic Matter (OM), Available Nitrogen (A-N), Phosphorus (A-P) and Potassium (A-K)

Table 5 depict the impact of farmyard manure (FYM), Spirulina and their combination on soil fertility indicators, including soil organic matter (OM, %), available nitrogen (A-N), phosphorus (A-P), and potassium (A-K) levels, across three soil types (clay, sandy, and calcareous) during the 2021-2022 and 2022-2023 seasons. The findings revealed a soil fertility hierarchy, with clay soil exhibiting the highest fertility (highest values of OM, A-N, A-P, A-K), followed by calcareous soil, and then sandy soil. Notably, the combined treatment (FYM+SP) emerged as the most effective in enhancing soil quality (highest values of OM, A-N, AP, A-K). Following this, the FYM treatment ranked second in efficacy, succeeded by the spirulina treatment, with the control group exhibiting the least improvement. Variation of OM means values in control treatment, FYM, SEP and both were detected (0.91, 1.217, 1.087 and 1.24), respectively. The mean value of OM in both seasons showed that duel treatment FYM and SE was the best treatment. On the other hand, the response of clay soil to FYM and SE was the great effect followed by calcareous and sandy soils (1.42, 1.017 and 0.89), respectively.

Available NPK (mg kg⁻¹) of the studied soils reported in Table 5. Date appeared that clay soil with high N,P and K content, in the second position calcareous soil and sandy soil was the lowest and last one (30, 26.18 and 17.28 Ncontent), (11.31, 10.91 and 5.36 K-content) and 279.08 and 164.79 K-content), (429.02, respectively. Nitrogen soil content (mg kg⁻¹) soil average of both season 2021-2022 appear that duel treatment FYM+ SE was the high N value followed by FYM, control (mineral fertilizer) and SE was the lowest value (26.74, 25.88, 25.85 and 19.47), which mean that application of FYM separated or with SE increased soil N-content, P

EC, 1 st season Main treatments	Sub main trea	tmonte			Mean
Main treatments		T ₂	T ₃	T ₄	Wittall
	∎1 4.86 a	4.18 b	∎₃ 4.21 b	∎₄ 4.12 b	4.34 a
S₁ (Clay soil)	4.00 a 3.34 c	2.74 de	2.86 de	4.12 D 2.87 de	4.34 a 2.95 b
S ₂ (Sandy soil)					
S₃ (Calcareous soil)	3.02 cd	2.63 e	2.75 de	2.53 e	2.73 c
Mean	3.74 a	3.18 b	3.27 b	3.17 b	
EC, 2 nd season	4.05		4.001	4.05.1	4.00
S ₁ (Clay soil)	4.85 a	4.14 b	4.26 b	4.05 b	4.32 a
S ₂ (Sandy soil)	3.17 c	2.18 e	2.21 e	2.07 e	2.41 k
S ₃ (Calcareous soil)	2.84 cd	2.19 e	2.49 de	2.17 e	2.42 k
Mean	3.62 a	2.84 b	2.98 b	2.76 b	
pH, 1 st season					
Main treatments	Sub main trea	tments			Mean
	T ₁	T ₂	T ₃	T ₄	
S ₁ (Clay soil)	8.53 a	8.21 bc	8.16 bc	8.07 cd	8.24 k
S ₂ (Sandy soil)	8.29 b	8.07 cd	7.93 de	7.90 e	8.04 0
S₃ (Calcareous soil)	8.64 a	8.29 b	8.32 b	8.27 b	8.38 a
Mean	8.47 a	8.14 bc	8.18 b	8.08 c	
pH, 2 nd season					
S₁ (Clay soil)	8.44 ab	7.99 e	8.26 bc	8.04 de	8.18 b
S₂ (Sandy soil)	8.26 bc	7.90 e	8.03 de	7.90 e	8.02 c
S ₃ (Calcareous soil)	8.52 a	8.20 cd	8.29 bc	8.26 bc	8.31 a
Mean	8.41 a	8.03 c	8.19 b	8.07 c	
SAR, 1 st season					
Main treatments	Sub main treat	ments			Mean
	T ₁	T ₂	T ₃	T₄	
S ₁ (Clay soil)	9.074 a	8.415 b	8.445 b	8.505b	8.61 a
S₂ (Sandy sóil)	7.57 c	6.86 ef	7.01 de	7.02 de	7.12 k
S ₃ (Calcareous soil)	7.2d	6.72ef	6.87 def	6.59 f	6.84 c
Mean	7.95 a	7.33 b	7.44 b	7.37 b	
SAR, 2 nd season					
S ₁ (Clay soil)	9.06 a	8.37 a	8.49 a	8.46 a	8.59 a
S ₂ (Sandy soil)	7.38 b	6.12 d	6.16 d	5.96 d	6.41 k
S ₃ (Calcareous soil)	6.98 bc	6.13 d	6.54 cd	6.10 d	6.43 b
Mean	7.81 a	6.87 b	7.07 b	6.84b	0.10 k

Table 4. Effect of different application treatments on soil properties at harvest stage (EC, pH and SAR) during the two growing seasons under different soil types conditions

*T*₁: Control (no treatment), *T*₂: Addition of farmyard manure (FYM) to the soil, *T*₃: Foliar application of spirulina (SP), and *T*₄: Combined treatment (FYM+SP).

soil content (mg kg⁻¹) average of both seasons 2022- 2023 showed that mineral treatment increased P-content compared with other treatments and FYM became in the second ranking with values 10.55 and 9.57 mg kg⁻¹ respectively, these showed that FMY application is necessary to increase P-content of all type's soils compared with soils before planted. The means value of K-content of studied soils showed a verity value; clay was high value, calcareous in the second arrangement and sandy soil was the lowest and last value (429.02. 279.08 and 164.79 mg kg⁻¹) respectively. Application of mineral fertilizer (control)

compared with FYM alone or with SPE gave the best K-content, while the effect is not significant.

3.3 Soil Microbiological Activity

At harvest, the microbial community, which includes the total number of bacteria, was found to be significantly (P < 0.05) different in the rhizosphere of wheat plants grown under soil additive with FYM and foliar spray with SPE in both the 2022 and 2023 growing seasons (Table 6). Overall, the findings show that the microbial community varied depending on the tested treatments. In comparison to the other treatments, the T4 treatment (combination)

OM, 1 st season					
Main treatments	Sub main tr	eatments			Mean
	T ₁	T ₂	T ₃	T ₄	
S ₁ (Clay soil)	1.05b	1.52a	1.35 a	1.47a	1.35 a
S ₂ (Sandy soil)	0.73 c	0.91bc	0.85 bc	1.01 b	0.875 b
S ₃ (Calcareous soil)	0.85 bc	1 bc	0.99 bc	1.07 b	0.98 b
Mean	0.88b	1.14 a	1.06 a	1.18 a	
OM, 2 nd season					
S ₁ (Clay soil)	1.20 cd	1.65 ab	1.43 bc	1.72 a	1.5 a
S ₂ (Sandy soil)	0.74 f	1.02 def	0.83 ef	1.06 de	0.91 b
S₃ (Calcareous soil)	0.89 ef	1.18 cd	1.07 de	1.08 de	1.06 b
Mean	0.94 c	1.28 a	1.11 b	1.27 a	
A-N, 1 st season					
Main treatments	Sub main tr	eatments			Mean
	T ₁	T ₂	T₃	T ₄	
S1 (Clay soil)	31.65 ab	28.39 abc	22.39 def	32.79 a	28.81 a
S2 (Sandy soil)	17.87 fg	18.75 f	12.45 g	17.23 fg	16.58 c
S3 (Calcareous soil)	26.06 bcde	25.97 cde	20.84 ef	27.05 bcd	24.98 b
Mean	25.19 a	24.37 a	18.56 b	25.69 a	
A-N, 2 nd season					
S1 (Clay soil)	32.18 abc	33.43 ab	24.55 ef	34.6 a	31.19 a
S2 (Sandy soil)	19.45 g	19.86 g	13.76 h	18.87 g	17.99 c
S3 (Calcareous soil)	27.89 de	28.91 cd	22.84 fg	29.87 bcd	27.38 b
Mean	26.51 a	27.4 a	20.38 b	27.78 a	
A-P, 1 st season					
Main treatments	Sub main tr				Mean
	T ₁	T ₂	T ₃	T ₄	
S1 (Clay soil)	9.6 abc	9.6 abc	9.5 abc	9.6 abc	9.58 a
S2 (Sandy soil)	7.7 bcd	5.8 cde	2.2 e	4.8 de	5.13 b
S3 (Calcareous soil)	12.09 a	10.24 ab	8.78 abcd	11 ab	10.53 a
Mean	9.8 a	8.55 ab	6.83 b	8.47 ab	
A-P, 2 nd season					
S1 (Clay soil)	14.2 a	13.8 a	10.5 bcd	13.7 ab	13.05 a
S2 (Sandy soil)	8.3 def	6 ef	2.4 g	5.7 f	5.6 c
S3 (Calcareous soil)	11.4 abcd	12.01 abc	9.1 cde	12.6 ab	11.28 b
Mean	11.3 a	10.6 a	7.33 b	10.67a	
A-K, 1 st season					
Main treatments	Sub main tr				Mean
	T ₁	T ₂	T ₃	T ₄	
S1 (Clay soil)	450.67 a	407.88 ab	402.53 ab	413.23 ab	418.58 a
S2 (Sandy soil)	189.33 e	170.33 ef	102.67 f	152.83 ef	153.79 c
S3 (Calcareous soil)	342.3 bc	279.6 cd	215 de	295 c	282.98 b
Mean	327.43 a	285.93 b	240.07 c	287.02 b	
A-K, 2 nd season	454.05	100 -	110.11	450 0005	400.40
S1 (Clay soil)	451.37 a	439.7 a	416.44 a	450.3225 a	439.46 a
S2 (Sandy soil)	214.67 de	195.33 de	121.67 f	171.5 ef	175.79 c
S3 (Calcareous soil)	293.5 bc	260 bcd	231.57 cde	315.67 b	275.19 b

Table 5. Effect of different application treatments on Organic matter (OM), available nitrogen (A-N), phosphorus (A-P) and potassium (A-K) during the two growing seasons under different soil types conditions

 T1: Control (no treatment), T2: Addition of farmyard manure (FYM) to the soil, T3: Foliar application of spirulina (SP), and T4: Combined treatment (FYM+SP).

256.56 b

312.49 a

298.34 a

319.85 a

Mean

demonstrated the highest population of total counts of bacteria (5.91, 3.58 and 4.48 CFU 1 x 10^6 m^{-1}); followed by T2 treatment (FYM), recorded (5.51, 3.49 and 4.21 CFU 1 x 10^6 m^{-1}), followed by T3 treatment (SEP), recorded (4.65, 3.20 and 4.05 CFU 1 x 10^6 m^{-1}), followed by T1 treatment (control) recorded (4.3. 2.7 and 3.89 CFU 1 x 10^6 m^{-1}) for clay, sandy, and calcareous soils during the first (2021) second, respectively. The same pattern was observed in 2022 season (Table 6).

3.4 Grain Yield and Chemical Traits

Fig. 1. illustrates the impact of farmvard manure and spirulina, applied either individually or in combination, on the grain and straw yield of wheat cultivated in three soil types (clay, sandy, and calcareous) during the 2021-2022 and 2022-2023 seasons. Figs. 2, 3, 4, and 5 depict the effect of the studied treatments on protein, nitrogen, phosphorus, and potassium levels in both grain and straw. The results demonstrate that wheat productivity and the chemical composition of grain and straw (N, P, K) were highest in plants cultivated in clay soil, followed by those in calcareous soil, and finally those in sandy conditions. Remarkably, the combined treatment (FYM+SP) proved most effective in enhancing wheat productivity and the chemical composition of grain and straw (N, P, K). Subsequently, the addition of FYM alone to the soil ranked second in efficacy, followed by the foliar application of Spirulina alone, while the control group exhibited the least improvement. Fig.1 (a,b) showed different grains and straw yield assortment; the mean of clay soil gave the highest grains worth, calcareous was moderate and sandy soil gave the lowest (2244.99, 1935.78 and 1798.825 of Kgfed⁻¹), respectively. Application of FYM gave grains at rate 2069.63 Kgfed⁻¹ and jointly had a good wheat grain at rate of 2101.58 Kgfed⁻¹ and straw gave 3621.07 Kgfed⁻¹ compared with control (1990.17 and 3377.48. Kgfed⁻¹) grains and straw, respectively.

Figs. 2 (a & b) showed farmvard manure. spirulina and both treatment's effect on Protein grains and straw content compared with control treatment on three soil types at the 2022 and 2023 seasons. Protein content grains and straw of wheat of clay soil was towering than sandy and calcareous. On the other hand, Figs. 3, 4 and 5 (a & b) showed farmyard manure, spirulina and both treatments effect on N, P and K of grains and straw content compared with control treatment on three soils types at 2021 and 2022 seasons. N, P and K contents of grains and straw of wheat of clay soil were a great more than sandy and calcareous. N, P and K - content of grains and straw of wheat cultivated in clay soil gave the best value (3.59, 2.16, 0.26, 0.175, 1.14 and 8.03 ppm⁻¹), respectively. Dual application of FYM and SPE rise the N, P and K content compared with control.

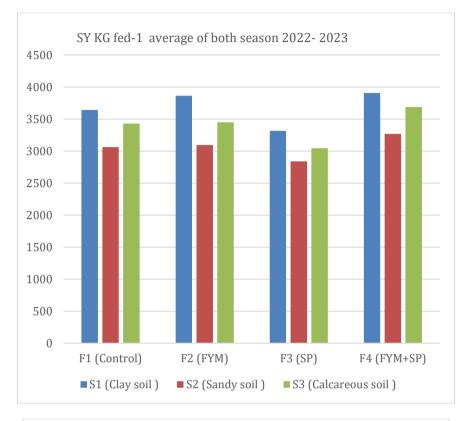
4. DISCUSSION

These binding agents decrease the bulk density of the soil by improving soil aggregation and hence increase the porosity [43] and kunj et al. [44]. Increase in total porosity with inorganic fertilization has also been reported by Schjonning et al., [45] and kunj et al. [44]. The higher total porosity of the soil particularly of the surface layer helps in ready exchange of O₂ and CO₂ between the soil and the atmosphere, thereby, promoting better root growth in the soil. A positive effect of FYM on P availability was also observed by Roy et al. [46] and kunj et al. [44].

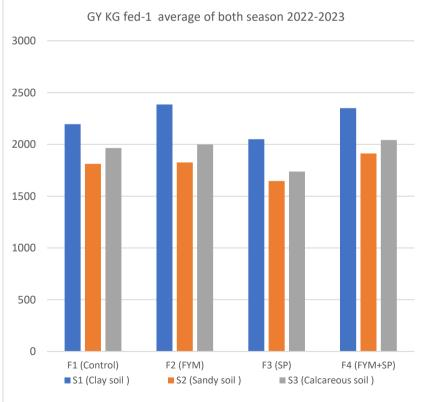
Table 6. Effect of different application treatments on Organic matter (OM), available nitrogen
(A-N), phosphorus (A-P) and potassium (A-K) during the two growing seasons under different
soil types conditions

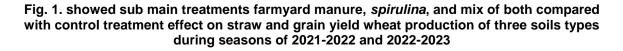
TCB 1 st season							
Main treatments		Mean					
	T ₁	T ₂	T ₃	T₄			
S₁ (Clay soil)	4.3 cd	5.51 ab	4.65 bc	3.91 a	5.09 a		
S ₂ (Sandy soil)	2.7 f	3.59 def	3.20 ef	3.58 def	3.2 c		
S ₃ (Calcareous soil)	3.89 cde	4.21 cde	4.05 cde	4.48 cd	4.16 b		
Mean	3.63 c	4.44 ab	3.97 bc	4.65 a			
TCB, 2 nd season							
S₁ (Clay soil)	4.91 b	7.02 a	5.13 b	7.12 a	6.04 a		
S ₂ (Sandy soil)	3.3 b	4.09 b	3.76 b	4.09 b	3.81 c		
S ₃ (Calcareous soil)	4.56 b	4.95 b	4.58 b	5.05 b	4.78 b		
Mean	4.26 b	5.35 a	4.49 ab	5.42 a			

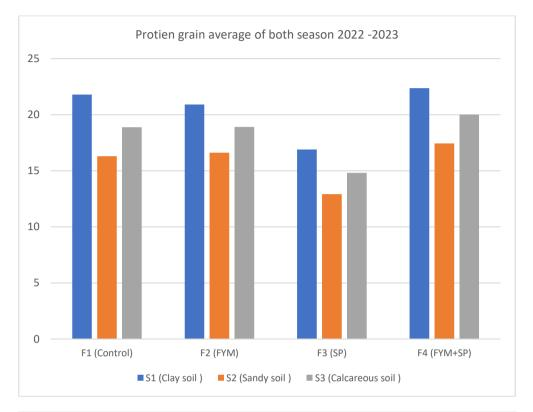
 T_1 : Control (no treatment), T_2 : Addition of farmyard manure (FYM) to the soil, T_3 : Foliar application of spirulina (SP), and T_4 : Combined treatment (FYM+SP)



El-Akhdar et al.; Int. J. Plant Soil Sci., vol. 36, no. 8, pp. 746-765, 2024; Article no.IJPSS.120818







El-Akhdar et al.; Int. J. Plant Soil Sci., vol. 36, no. 8, pp. 746-765, 2024; Article no.IJPSS.120818

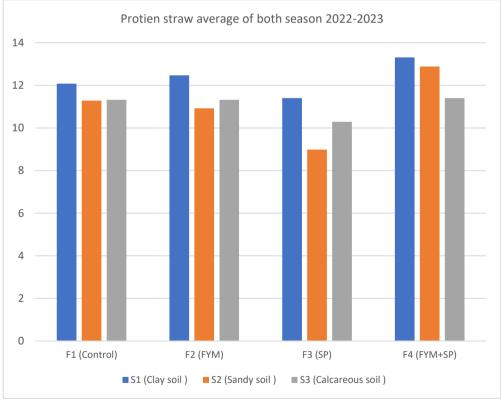
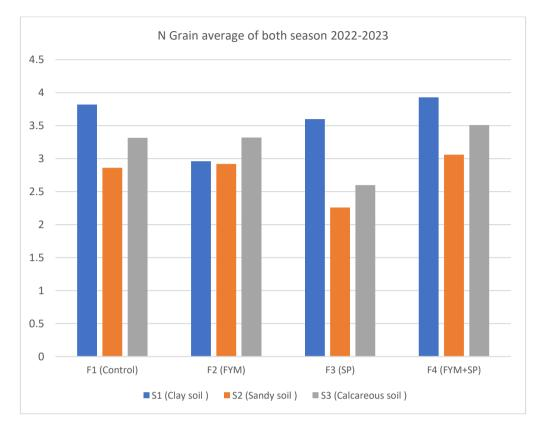
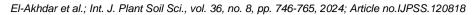
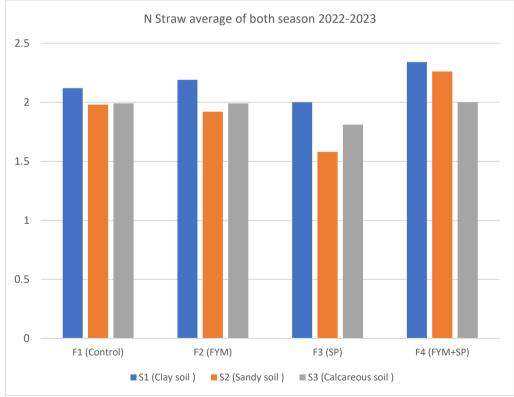
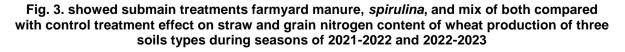


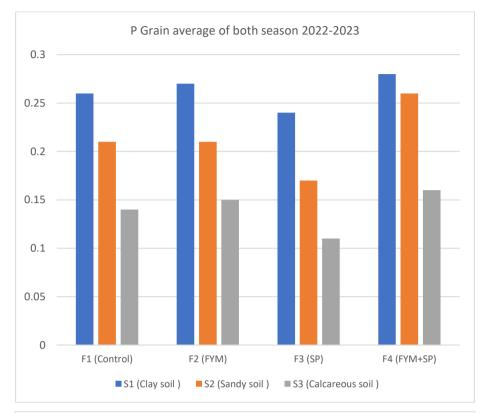
Fig. 2. showed submain treatments farmyard manure, *spirulina*, and mix of both compared with control treatment effect on straw and grain protein content of wheat production of three soils types during seasons of 2021-2022 and 2022-2023











El-Akhdar et al.; Int. J. Plant Soil Sci., vol. 36, no. 8, pp. 746-765, 2024; Article no.IJPSS.120818

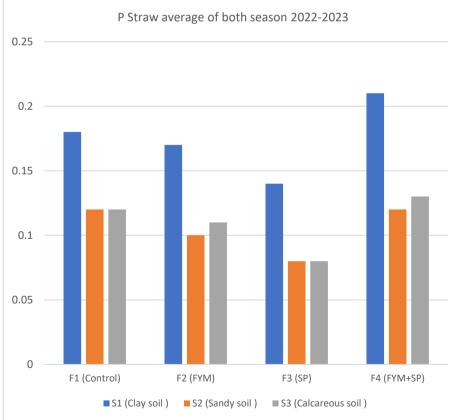
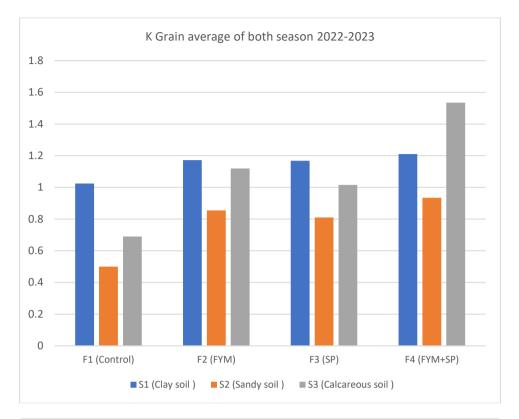
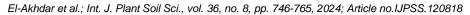
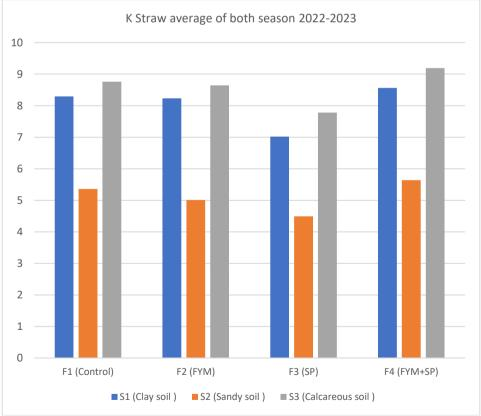
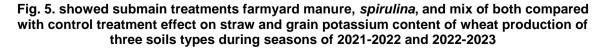


Fig. 4. showed submain treatments farmyard manure, *spirulina*, and mix of both compared with control treatment effect on straw and grain phosphorus content of wheat production of three soils types during seasons of 2021-2022 and 2022-2023









Combined use of organic and inorganic sources of nutrient could be attributed to better synchrony of nutrient availability to the wheat crop, which was reflected in higher grain yield and biomass production and also the higher nutrient use efficiency kunj et al. [44]. Tables 2, 3 and 4 showed some chemical and physical characterization of the studied soils before planted. Electric connectivity of the clay soil increased from the up to down with increasing the depth of samples. On the other hand, EC of Calcareous and sandy soils where decrease with increasing the depth. pH, Cations (Na⁺, K⁺, Ca⁺⁺, and Mg++) and anions (CO3=, HCO3-, Cl and SO⁴⁼) showed different value depend on the depth of the sample and the soil type. Available macro-elements (N, P and K mg kg⁻¹) and microelements (Zn, Fe and Mn ppm⁻¹) showed variety of value depending on the depth of sampling and soils type.

4.1 EC, pH, SAR

The observed trends in soil properties in response to different application treatments can be attributed to several scientific reasons. The inherent composition of different soil types (clay, sandy, calcareous) affects their properties such as electrical conductivity (EC), pH, and sodium absorption ratio (SAR). Clay soils typically have higher EC and SAR values due to their higher clay content, which increases the soil's ability to conduct electricity and retain soluble salts. Conversely, calcareous soils tend to have higher pH values due to the presence of calcium carbonate, which acts as a natural buffer against changes in pH. Farmyard manure (FYM) contribute organic matter treatments and nutrients to the soil, which can influence soil properties. Organic matter enhances soil water retention, and nutrient structure. availability, leading to improved soil pH and reduced EC and SAR values. Additionally, the nutrients provided by FYM and SP may stimulate microbial activity, further enhancing soil health and fertility. The addition of organic amendments like FYM and SP can influence ion exchange processes in the soil. Organic matter contains negatively charged functional groups that can adsorb positively charged ions such as calcium (Ca²⁺), magnesium (Mg²⁺), and potassium (K⁺), thereby reducing their availability for exchange with sodium (Na⁺), which contributes to lower SAR values. Additionally, organic matter can buffer changes in soil pH by releasing hydrogen ions (H⁺) during decomposition, leading to a reduction in pH. The application of organic

amendments can stimulate microbial activity in the soil, leading to increased decomposition of organic matter and nutrient cvclina. Microorganisms play a crucial role in maintaining soil pH and nutrient availability through processes such as mineralization, nitrification, and denitrification. Enhanced microbial activity can promote the conversion of soluble salts and reduce their accumulation, contributing to lower EC and SAR values. Overall, the observed responses in soil properties to different application treatments are influenced by complex interactions between soil composition, nutrient availability, ion exchange processes, and microbial activity. The addition of organic amendments like FYM and SP can effectively modify these factors, resulting in improved soil health and fertility. Similar trends were observed across both seasons tion. The obtained results are in harmony with those of Kumar et al. [47], Abd El-Shedeed et al. [27], Ghazi et al. [48]; Seğmen and Özdamar-Ünlü [28].

4.2 Organic Matter (OM), Available Nitrogen (A-N), Phosphorus (A-P) and Potassium (A-K)

Scientific analysis reveals underlying reasons for the observed trends in soil fertility indicators. The soil fertility hierarchy observed, with clay soil exhibiting the highest fertility followed by calcareous soil, and then sandy soil, can be attributed to differences in soil composition and nutrient availability. Clay soils typically have higher organic matter content and nutrient retention capacity due to their fine texture and higher cation exchange capacity (CEC), resulting in elevated levels of OM, A-N, AP, and A-K. Conversely, sandy soils have lower organic matter content and nutrient retention capacity, leading to lower fertility levels. Calcareous soils often contain calcium carbonate, which can influence nutrient availability and pH, affecting soil fertility. The combined treatment of FYM and Spirulina (FYM+SP) emerged as the most effective in enhancing soil quality, as indicated by the highest values of OM, A-N, A-P, and A-K. This effectiveness can be attributed to synergistic effects between FYM and Spirulina. FYM contributes organic matter and nutrients to the soil, improving soil structure, water retention, and nutrient availability. Spirulina supplementation enhances soil microbial activity, nutrient cycling, and plant nutrient uptake, further enhancing soil fertility. The FYM treatment ranked second in efficacy, followed by the Spirulina treatment alone. FYM application improves soil organic matter content and nutrient levels, while Spirulina supplementation enhances microbial activity and nutrient availability, albeit to a lesser extent compared to FYM. The control group exhibited the least improvement in soil fertility indicators, highlighting the importance of soil amendments in enhancing soil quality and fertility. Overall, the observed trends underscore the importance of soil management practices, such as the application of organic amendments like FYM and supplementation with Spirulina, in improving soil fertility and enhancing agricultural productivity. Similar patterns were observed across both seasons under investigation. The obtained results align closely with findings reported by previous studies [46,27,48,28].

4.3 Grain Yield and Chemical Traits

The observed trends in wheat productivity and the chemical composition of grain and straw different soil types and treatment across applications can be attributed to several scientific factors. Clay soil typically possesses better water retention capacity, higher nutrient availability, and improved soil structure compared to sandy soil. This facilitates better root development, nutrient uptake, and overall plant growth, resulting in higher wheat productivity and better chemical composition of grain and straw. Similarly, calcareous soil may provide a more favorable environment for plant growth due to its higher pH and calcium content, which can enhance nutrient availability. Farmyard manure (FYM) applications contribute essential nutrients and organic matter to the soil, promoting soil health and fertility. FYM improves soil structure, water retention, and nutrient availability, leading to enhanced plant growth and productivity.

The observed enhancements in wheat productivity and the chemical composition of grain and straw, particularly with the foliar application of Spirulina (Spirulina platensis), can be attributed to its vital role in promoting plant growth and development through various scientific mechanisms. When applied as a foliar spray, Spirulina delivers essential nutrients directly to the plant leaves, facilitating rapid absorption and utilization. Spirulina contains high levels of proteins, vitamins, and minerals, which serve as important growth-promoting factors for plants. These nutrients contribute to enhanced photosynthesis. chlorophyll svnthesis. and enzyme activation, leading to increased biomass accumulation and improved yield potential. Furthermore, Spirulina's bioactive compounds, such as phytohormones and antioxidants, play a

crucial role in regulating plant growth processes oxidative and mitigating stress. thereby promoting overall plant health and resilience to environmental factors. The foliar application of Spirulina represents an efficient and sustainable approach to enhancing crop productivity and quality while reducing reliance on synthetic fertilizers and pesticides, highlighting its significance in modern agricultural practices. The same trend was found for both studied seasons. The findings obtained in this study are consistent with previous research conducted by Kumar et al. [47], Abd El-Shedeed et al. [27], Ghazi et al. [48], Seğmen and Özdamar-Ünlü [28]. These studies have also reported similar outcomes regarding the effects of various treatments on soil fertility, crop productivity, and the chemical composition of grains and straw [49-51]. This consistency across multiple studies underscores the reliability and validity of the observed results and further strengthens the evidence supporting the effectiveness of interventions such as farmyard manure, Spirulina application, and their combinations enhancing agricultural in sustainability and productivity [52].

5. CONCLUSION

it may be concluded that integrated use of farmyard manure at 10 tonnes ha⁻¹ and foliar with SPE consisting of 2.4 L during the vegetative growth stages on wheat resulted in the significant improvement in the physical, biological and chemical properties of soil, i.e. decreased in bulk density, penetration resistance and decrease EC, SAR and increase soil organic carbon, increase in macro- nutrient compared to alone use of fertilizer NPK. It was also observed that integrated use of farmyard manure and SPE led to improvement in crop growth para meters, viz., root length density, and leaf area duration, and resulted in higher nitrogen uptake and higher grain, and straw yield. So integrated use of farmyard manure at 10 tonnes ha-1 and with SPE may be practiced in soil to improve soil physical environment and enhance carbon sequestration and for achieving higher productivity through efficient utilization of water and nutrients in wheat and improve the beneficial microbial community. Based on the obtained findings, several recommendations can be made to improve soil quality and enhance wheat productivity in Egypt. Firstly, farmers should consider incorporating organic amendments such as farmyard manure (FYM) into their soils, particularly in sandy and calcareous soil types, to enhance soil fertility and nutrient availability. Additionally, foliar application of spirulina (SP) can be adopted as a supplementary approach to further boost plant growth and productivity, especially when combined with FYM. It's also crucial to promote the adoption of sustainable agricultural practices that focus on soil conservation and management to preserve soil fertility in the long term. Moreover, continued research and extension efforts are needed to educate farmers about the benefits of soil amendments and foliar applications, as well as to provide them with guidance on proper application methods and dosage to maximize their effectiveness. By implementing these recommendations, farmers in Egypt can enhance soil quality, increase crop yields, and ultimately contribute to addressing the nutrition gap in the region.

DISCLAIMER (ARTIFICIAL INTELLIGENCE)

Author(s) hereby declare that NO generative AI technologies such as Large Language Models (ChatGPT, COPILOT, etc) and text-to-image generators have been used during writing or editing of manuscripts.

COMPETING INTERESTS

Authors have declared that no competing interests exist.

REFERENCES

- Gafsi M, Legagneux B, Nguyen G, Robin P. Towards sustainable farming systems: Effectiveness and deficiency of the French procedure of sustainable agriculture. Agricultural Systems. 2006;90(1-3):226-242.
- Gold CS, Karamura EB, Kiggundu A, 2. Bagamba F, Abera AM. Geographic shifts in the highland cooking banana (Musa group AAA-EA) production in spp., Uganda. Journal International of Development World Sustainable & Ecology. 1999;6(1):45-59.
- Noufal KK, Najeem S, Latha G, Venkatesan R. Seasonal and long term evolution of oceanographic conditions based on year-around observation in Kongsfjorden, Arctic Ocean. Polar Science. 2017;11:1-10.
- Taalab AS, Ageeb GW, Siam HS, Mahmoud SA. Some Characteristics of Calcareous soils. A review AS Taalab1, GW Ageeb2, Hanan S. Siam1 and Safaa

A. Mahmoud1. Middle East J. 2019;8(1): 96-105.

- 5. Kau AS, Gramlich R, Sewilam H. Modelling land suitability to evaluate the potential for irrigated agriculture in the Nile region in Sudan. Sustainable Water Resources Management. 2023;9(1):10.
- GASC. Report of General Authority for Supply Commodities, Egypt (2o20) FAO, Food and Agriculture Organization, Country Gender Assessment of the Agriculture and Rural Sector: Egypt– Brief. Country Gender Assessment series– Near East and North Africa. Cairo; 2022.
- FAO, Food and Agriculture Organization of the United Nations. Wheat sector review, Egypt; 2015.
- FAO; 2019. Available:http://www.fao.org/3/cb1329en/C B1329EN.pdf (Accessed on 21 July 2021).
- Elbaalawy AM, Abou Hussien E. Using compost tea to maximize use efficiency of phosphatic fertilizers and its effect on health and productivity of calcareous soil. Egyptian Journal of Soil Science. 2020;60(3):303-315.
- Yusuph AS, Nzunda EF, Mourice SK, Dalgaard T. Usage of agroecological climate-smart agriculture practices among sorghum and maize smallholder farmers in semi-arid areas in Tanzania. East African Journal of Agriculture and Biotechnology. 2023;6(1):378-405.
- Kumari P, Sagar S, Akriti Rana P, Mahajan R, Bala J, Walia A. Organic and Natural Farming to Boost Soil Immunity. In Advancements in Microbial Biotechnology for Soil Health. Singapore: Springer Nature Singapore. 2024;249-293.
- Seddik WM, El-Abdeen HAZ, Hassan WZ. Effectiveness of soil amendments application on sandy soil properties and peanut productivity. Egypt J. Soil Sci. 2016;56(3):519-535.
- Mwangi TJ, Moebe SN, Wanjekenche E, Onyango R, Ngeny J, Osore Z. Improving and Sustaining Soil Fertility by using farmyard manure and inorganic fertilizer for economical maize production in West Pokot, Kenya. World Journal of Agricultural Sciences. 2010;6(3):313-321.
- Ronga D, Biazzi E, Parati K, Carminati D, Carminati E, Tava A. Microalgal Biostimulants and Biofertilisers in Crop Productions. Agronomy. 2019;9(4):192.

Available:https://doi.org/10.3390/agronomy 9040192

 Garcia-Gonzalez J, Sommerfeld M. Biofertilizer and Biostimulant Properties of the Microalga Acutodesmus dimorphus. Journal of Applied Phycology. 2016;28: 1051-1061. Available:https://doi.org/10.1007/s10811-

015-0625-2 Rouphael Y, Colla G, Synergistic

 Rouphael Y, Colla G, Synergistic biostimulatory action: Designing the Next Generation Of Plant Biostimulants For Sustainable Agriculture. Frontiers in Plant Science. 2018;9(1665):1-7

DOI:10.3389/fpls.2018.01655

17. Sanchez PA, Palm CA, Buol SW. Fertility Capability Classification: A Tool to Assess Soil Quality in the Tropics. Geoderma. 2003;114:157-185.

Available:https://doi.org/10.1016/S0016-7061(03)00040-5.

- Rady MM, Elrys AS, Selem E, Mohsen AA, Arnaout SM, El-Sappah AH, Desoky ESM. Spirulina platensis extract improves the production and defenses of the common bean grown in a heavy metalscontaminated saline soil. Journal of Environmental Sciences. 2023;129: 240-257
- Yanni, Youssef G, Amany A Elashmouny, Abdelgawad Y Elsadany. Differential response of cotton growth, yield and fiber quality to foliar application of Spirulina platensis and urea fertilizer. Asian J. Adv. Agric. Res 12.1. 2020;29-40.
- Bashir A; Rizwan M, Ali S; Zia-urRehman MZ, W.Ishaque MA, Riaz A, Maqbool. Effect of foliar-applied iron complexed with lysine on growth and cadmium (Cd) uptake in rice under Cd stress. Environmental Science and Pollution Research. 2018; 25(21):20691-20699.
- Hussain A, Ali S, Rizwan M, Zia-urRehman MZ, Hameed A, Hafeez F, Alamri SA, Alyemeni MN, Wijaya L. Role of zinc-lysine on growth and chromium uptake in rice plants under Cr stress. Journal of Plant Growth Regulation. 2018;37(4);1413-1422.
- 22. Kakkar M, Kapoor V, Singla SK, Jethi RK. Fluoride and biological mineralization II: mechanism of action of fluoride to influence the collagen-induced in vitro mineralization and demineralization reactions. Biological Trace Element Research. 2021;199:4145-4153.

- Souri MK, Hatamian M. Aminochelates in plant nutrition: a review Journal of Plant Nutrition. 2019;42(1). Available:https://doi.org/10.1080/01904167 .2018.1549671
- 24. Selem E. Physiological effects of Spirulina platensis in salt stressed Vicia faba L. plants. Egyptian Journal of Botany.2019;59(1):185-194.
- Lastochkina O, Aliniaeifard S, SeifiKalhor M, Bosacchi M, Maslennikova D, Lubyanova A. Novel approaches for sustainable horticultural crop production: Advances and prospects. Horticulturae. 2022;8(10):910.
- 26. Hamouda M, Sboui A, Omrani A, Dbara M, Zaidi S, Hammadi M, Khorchani T. Effect of thermal treatments on the fatty acids composition, antioxidant and antiinflammatory properties of camel milk. Journal of Food Engineering and Technology. 2022;11(2):55-61.
- 27. Abd El-Shedeed ZA, Gheda S, Elsanadily S, Alharbi K, Osman ME. Spirulina platensis biofertilization for enhancing growth, photosynthetic capacity and yield of *Lupinus luteus*. Agriculture. 2022;12(6): 781.
- Seğmen E, Özdamar-Ünlü H. Effects of foliar applications of commercial seaweed and spirulina platensis extracts on yield and fruit quality in pepper (*Capsicum annuum* L.). Cogent Food & Agriculture. 2023;9(1):2233733.
- 29. Geries LSM, Elsadany AY. Maximizing growth and productivity of onion (*Allium cepa* L.) by Spirulina platensis extract and nitrogen-fixing endophyte *Pseudomonas stutzeri*. Archives of Microbiology. 2021;203(1):169-181.
- Jensen HL () Notes on the biology of Azotobacter. Proc. Soc. Appl. Bacteriol. 1951;14:89-103.
- Richards LA. (ed.) Diagnosis and improvement of saline and alkaline soils" U.S.D.A. Agric, Handbook No. 60; 1954.
- Jackson ML. Soil Chemical analysis Prentice Hall Inc., Englan wood. Cliffs New Jersey; 1958.
- Jackson ML. Soil chemical analysis. Prentice Itall of India. Ltd. New Delhi; 1967.
- 34. Jackson ML. Soil Chemical Analysis, Oxford and IBH Publishers, Bombay; 1973.
- 35. Rynk R, Van de kamp M, Willson GB, Singley ME, Richard TL, Kolega JJ, Gouin FR, David Kay LL. Jr Murphy DW, Haitivk

HAJ, Brinton WF. On-Farm Composting Handbook. Marty soil us, Northeast Regional Agric. Eng. Service, 152 Riley-Robb Hall, Co. E. 1992;551-560.

- 36. Atlas RM. Handbook of microbiological media. CRC press; 2004.
- Atlas RM. Handbook of Microbiological Media, 2nd ed.; CRC Press: New York, NY, USA. 1997;1026.
- Peterburgski AV. Handbook of Agronomic Chemistry. Kolos Puplishing House, Moscow, in Russian. 1968;29-86).
- Walinga I, Van Der Lee JJ, Houba VJ, Van Vark W, Novozamsky I. Plant analysis manual. Springer Science & Business Media; 2013.
- 40. AOAC. Official methods of analysis ". 18th Ed. Association of Official Analytical Chemists, Inc., Gaithersburg, MD, Method. 2000;04.
- 41. Allen ON. Experiments in Soil Bacteriology; Wisconsin Univeristy Press: Madison, WI, USA. 1959;202
- 42. Steel RGD, Torrie JH. Principles and procedures of statistics. A biometrical approach. 2nd edition. McGraw-Hill, New York; 1980.
- Bhatia KS, Shukla KK. Effect of continuous application of fertilizers and manure on some physical properties of eroded alluvial soil. J Indian Soc. Soil Sci. 1982; 30:33-36
- 44. Kunj Bihari Meena, Md. Sarware Alam, Hanumant Singh, Mohammad Amin Bhat, Abhinaw Kumar Singh, AK Mishra and Tarence Thomas. Influence of farmyard manure and fertilizers on soil properties and yield and nutrient uptake of wheat. IJCS. 2018;6(3):386-390.
- 45. Schjonning P, Christensen BT, Carstensen B. Physical and chemical properties of a

sandy loam receiving animal manure, mineral fertilizer or no fertilizer for 90 years. Eur. J Soil Sci. 1994;45:257–268

- 46. Roy SK, Sharma RC, Trehan SP. Integrated nutrient management by using farmyard manure and fertilizers in potato sunflower–paddy rice rotation in the Punjab. J Agric. Sci. 2001;137:271–278.
- Kumar A, Singh YK. Kumar S, Yadav RA, Pyare R. Effect of FYM with combination of inorganic sources of nitrogen on growth and development of wheat (*Triticum aestivum* L.). IJCS. 2020;8(2):2258-2260.
- 48. Ghazi DA, El-Sherpiny MA, Elmahdy SM. Response of red cabbage plants grown on salt affected soil to different compost sources with foliar application of some antioxidants under soil addition of sulfur. Asian Journal of Plant and Soil Sciences. 2022;313-322.
- 49. El-Sherpiny MA, Faiyad R. Enhancing Wheat Productivity under Salinity Conditions via Composts Made from Agricultural By-Products and Sorbitol Sugar. Asian Journal of Plant and Soil Sciences. 2023;8(1);71-84.
- Grewal JS, Sharma RC, Sud KC. Effect of continuous application of P K fertilizers and FYM on potato yield and some soil properties. J Indian Soc. Soil Sci. 1981;29: 129-131.
- 51. Ibrahim FR, El-Sherpiny MA, Ghazi DA. Adaptation of peppermint grown on Egyptian degraded soils. Journal of Plant Production. 2023;14(2):79-83.
- 52. Toungos MD. Effect of organic and inorganic fertilizers on yield of maize in Mubi North Local Government Area, Adamawa State, Nigeria. International Journal of Innovative Agriculture & Biology Research. 2019;7(2):26-35.

Disclaimer/Publisher's Note: The statements, opinions and data contained in all publications are solely those of the individual author(s) and contributor(s) and not of the publisher and/or the editor(s). This publisher and/or the editor(s) disclaim responsibility for any injury to people or property resulting from any ideas, methods, instructions or products referred to in the content.

© Copyright (2024): Author(s). The licensee is the journal publisher. This is an Open Access article distributed under the terms of the Creative Commons Attribution License (http://creativecommons.org/licenses/by/4.0), which permits unrestricted use, distribution, and reproduction in any medium, provided the original work is properly cited.

Peer-review history: The peer review history for this paper can be accessed here: https://www.sdiarticle5.com/review-history/120818