# Advances in Research Advances in Research

### Advances in Research

Volume 24, Issue 1, Page 38-53, 2023; Article no.AIR.95405 ISSN: 2348-0394, NLM ID: 101666096

# An Ethnobotanical Study to Document the Indigenous Knowledge of Buksa Tribe of Uttarakhand, India

Meenish Kumar <sup>a,b</sup>, Ankita Rajpoot <sup>a\*</sup>, Raksha Rajput <sup>a,b</sup>, Jokhan Sharma <sup>a</sup>, Uttam Kumar <sup>b</sup>, Mushtaque Kouser <sup>b</sup> and Ved Prakash Kumar <sup>b</sup>

<sup>a</sup> Maaty Biodiversity Conservation & Societal Research Organization, Dehradun, Uttarakhand-248001, India.

<sup>b</sup> Alpine Group of Institutes Chakrata Rd, Nanda Ki Chowki, Prem Nagar, Dehradun, Uttarakhand 248007, India.

### Authors' contributions

This work was carried out in collaboration among all authors. All authors read and approved the final manuscript.

### Article Information

DOI: 10.9734/AIR/2023/v24i1932

# **Open Peer Review History:**

This journal follows the Advanced Open Peer Review policy. Identity of the Reviewers, Editor(s) and additional Reviewers, peer review comments, different versions of the manuscript, comments of the editors, etc are available here:

https://www.sdiarticle5.com/review-history/95405

Original Research Article

Received: 18/11/2022 Accepted: 24/01/2023 Published: 01/02/2023

# **ABSTRACT**

The present paper aimed at reporting the traditional indigenous knowledge related to the preparation of medicines by a primitive tribe of Uttarakhand i.e., the Buksa tribe. In this study 109 plant species were recorded which belongs to 53 families. The Buksa tribe uses the plant to prepare the medicines in order to cure many diseases. Herbs are most used plant type. It has been noticed that leaves are most used part of the plant for the preparation of medicines by the tribe. The Family Fabaceae (18%) followed by Malvaceae and Moraceae (13% each) and Apocynaceae (11%) were the dominant family of plants used by the tribe. It has been noticed that the knowledge related to the ethnobotany is only bound to the old agers. The young generation is lacking this knowledge. Buksas are used to be the best medical healers but passing of knowledge from one

\*Corresponding author: E-mail: ankita.maaty@gmail.com;

generation to other generation is decreasing. Their indigenous knowledge of preparing the medicine is also not documented earlier by them. The traditional knowledge which passes from one generation to another verbally is now in a disappearing state. Thus, it is the need of the hour to document the precious knowledge which can be used by the future generations.

Keywords: Buksa tribe; ethnobotanical knowledge; conservation; Uttarakhand.

### 1. INTRODUCTION

Since the existence of human on earth, nature has given incredible boons to them. One such wonderful boon is the biodiversity. intelligence of humans made them able to use biodiversity for the preparation of different things like medicines, fibres, food, etc. from the ancient era, tribal communities have close association with the nature to utilize every possible component of the biological resources. There, started the traditional system of medicine having knowledge of indiaenous preparing medicines to cure different diseases. Although due to the modernisation, the traditional system of medicine is disappearing but still in rural areas of India as well as whole world, the traditional system of medicine is still in use. These ethnic people are still preparing the medicines from the plants and providing many remedies to the people to conserve their indigenous knowledge. Most of the people of the rural areas are poor, so they find themselves unable to buy the allopathic system of medicine [1-2]. The knowledge of the ethnic people towards the plants is due to the obligation to the nature, close association with the nature, and long experience, observations and errors [3]. The traditional knowledge of preparation of the medicines from the plants to cure different types of diseases is known as Ethnobotany [4]. Globally 60% population and 80% population of developing countries rely on the traditional medicinal system. In India, about 80% of the rural population and 20% of the urban population relies on the traditional system of medicine [5]. India is one of the major eco diverse country of the world and it has about 645 tribes which are closely linked with the biodiversity. India is known as the birth place of Ayurveda (a natural system of medicine which originated more than 3000 years ago). The timeto-time documentation of the ancient literature related to plants led to the Ayurveda. It is said that Ayurveda was originated from Vedas-Atharveda and Rigveda [6]. The codified documents on Ayurveda i.e., Charaka Samhita Charak and Sushruita Samhita. Samhita "The goat-herds. cow-herds. shepherds, and the tribals are acquainted with identification of medicinal herbs. Other than

Ayurveda, Unani, Siddha and Amchi (Ladakhi traditional medicinal practice) medicine system also uses the plants for the preparation of the medicines [7]. Before the introduction of allopathic system of medicine, the tradition of preparing the medicines from the plants was there and there used to be many traditional healers known as *Vaidya's* but nowadays the use of the traditional system of medicines is disappearing because of the modernisation and allopathic system of medicine. People believe that the traditional system of cure for any disease take more time while the modern method take short time [8,9].

The Himalayas known as the 'Roof of the World' has number of biodiversity hotspots and has presence of number of floral species which can be used for the preparation of medicines. As stated in the Valmiki Ramayana, God Hanuman flew from Lanka to Himalayas to take Sanjeevani (Selaginella bryopteris) in order to save God Lakshmana, brother of God Rama, after being attacked by the Meghnatha. Being a God, He was saved by a small herb. Over the ages, people are obtaining different types of herbs from the Himalayas [10,11].

On the north of Indo-Gangetic plain and south of outer foothills of Himalayas, exists a lowland region known as Terai which is one of the diverse and rich eco region of India [12] and there exists the Buksa – a primitive tribe having a population of about 85000 [13]. This region is ethnobotanically rich and that's why the Buksa tribe is one of the best traditional medicinal practitioners. The Buksa community spread among the district of Uttarakhand (Dehradun, Nainital, Haridwar, Pauri Garhwal) and also in the Bijnor district of Uttar Pradesh. The name 'Boksa' was derived from 'burqa', a root found in the Terai [14]. They had grown long beards, resembling the unkept growth of mountain goats called the 'bok' and hence came to be known as 'bhoksha' 'boksa' 'bora' or 'bura' [15-16]. In Kumaon and Garhwal, a black magician is called Bhoksha [17]. Buksas are known for their herbal medical practicians and for the exorcism [18]. They have the knowledge of plants and can prepare different medicines by their knowledge.



Fig. 1. Map showing the study area

The knowledge was being shared by the ancestors to their younger generation verbally but over the time, due to modernisation the younger generations are not showing any interest to keep this knowledge and grow with it. Only small number of people have this knowledge and if not documented early, the huge and glorious past of the Buksa will be disappeared from the society. Many ethnobotanical studies have been conducted throughout the country over the years [19-22], but still there is lot of work to be done in order to document the plants and their traditional uses [23-25]. The documentation and further research on medicinal plants is highly required for the preparation of plant-based drugs [26-27]. The aim of the present study is to document the ethnomedicinal knowledge of Buksa tribe of Uttarakhand to conserve their knowledge for future generation.

### 2. MATERIALS AND METHODS

The study was conducted in the Dehradun district of Uttarakhand. Three Buksa dominant villages were selected i.e., Sheeshambada (30°19'16"N, 77°52'18"E), Sherpur (30°20'37"N 77°50'39"E) and Singhniwala (30°20'16"N, 77°50'46"E) (Fig. 1). The study area witnesses monsoon type of climate with three different seasons; winter (Nov-Feb), summer (April-June) and rainy (July-Sept). The average temperature of the area ranges from 35° C to 42° C in summer and from 7° C to 25° C in winters. Area mostly covered by Sal tree (Shorea *robusta*)

forest from one side and agricultural (mostly paddy) fields from other sides. The main occupation of the villagers is farming. Extensive and frequent field surveys were conducted during the summer of 2022 based on the semi structures and pre-designed questionnaire [28]. Randomly selected household surveys and Focussed Group Discussions (FGD) were conducted. Prior Information Consent (PIC) was taken before the discussion. With the help of semi structured questionnaire's, the traditional and indigenous ethnobotanical knowledge of 250 respondents (covers different age groups and gender) was recorded with regards to the plant which they use in their daily life, its local name, part used, medicinal uses and preparation of the medicine. Other uses of plants such as religious use, edible purpose, medico-religious beliefs were also recorded.

# 3. RESULTS AND DISCUSSION

This study which was conducted in the summer of 2022 enumerates the medical importance of 109 plant species belonging to 53 different families which are being used by the Buksa tribe for the preparation of medicines. *Acacia nilotica* L., *Acorus calamus* L., *Allium sativum* L., *Azadirachta indica* A. Juss, *Bombax ceiba* L., *Butea monosperma* (Lam.) taub., *Cannabis sativa* L., *Celosia argentea* L., *Chenopodium album* L., *Curcuma longa* L., *Cryptolepis dubia* (Burm.f.) M.R. Almeida, *Cynadon dactylon* (L.) Pers., *Dalbergia sissoo* Roxb. Ex DC., *Euphorbia hirta* L., *Ficus racemose* L., *Ficus religiosa* L.,


Grewia optiva J.R. Drumm, Ex Burret, Helicteres isora L., Madhuca Iongifolia J.F.Macbr., Moringa oleifera Lam., Murraya koenigii (L.) Spreng., Nicotiana rustica L., Psidium quajava L., Ricinus communis L., Rauvolfia serpentina Benth. ex Kurz., Sonchus arvensis (L.), Semecarpus anacardium L., Terminalia chebula (Retz.), Tinospora cordifolia (Wild.) Miers, Trianthema portulacastrum L., Withania somnifera (L.) Dunal, Ziziphus mauritiana Lam. are some of the highly used tree species by the Buksa tribe (Table 1 & Fig. 2). Tinospora cordifolia to be favourite plant among the tribe which is used for making tea, decoction etc. as it is easily available to the tribals. Acorus calamus is also favourite among the tribals. The family wise compilation represent Fabaceae with 8 species is highly used family followed by Malvaceae (6), Moraceae (6) and others. Percentage wise, Fabaceae (18%) followed by Malyaceae (13%), Moraceae (13%), Apocynaceae (11%), Solanaceae and Lamiaceae (9% each), Euphorbiaceae (6%) are used by the tribal people. (Figs. 3a & b).

It was being found that herbs (32%) are most used plant type followed by trees (31%), shrubs (23%). Other type such as creeper, climbers and grass are also used by the


tribe (Fig.4a). Majority of the herbs are obtained from the surrounding area of their village and few are obtained from the upper Himalayan region, therefore only the traditional healers have knowledge of most of these herbs. Other plant type can be found easily around the region.


It was found that the leaves (31%) are most used part of the plant used by the tribe for the preparation of the medicine followed by fruit (21%), whole plant (12%) and bark (11%) (Fig 4b). Other parts such as stem, roots, rhizome, twigs are also used by the tribe. The tribals either make the powder by crushing the parts of the plant and saving it for future or use the fresh plant parts such as *Tinospora cordifolia* where the fresh stem is crushed and then boil it in hot water in order to make decoction. Some plants such as *Euphorbia hirta* when cut, from the stem extract milk like secretion, the tribals directly use them.

It was also found that Dysentery (16%) and Diarrhoea (16%) are the most prevalent disease in the tribals followed by Skin (14%), Rheumatism (12%), Asthma (9%). Other diseases such as Hairfall, Cough, Piles, Bowel, Ulcers, menstrual problems, kidney stones are










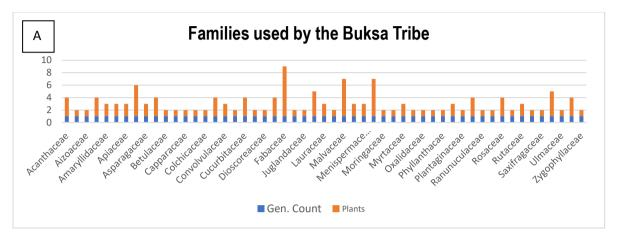




Fig. 2. (A-R)- Some important plant species used by the Buksa tribe. A) *Tinospora cordifolia* (Wild.) Miers B) *Acorus calamus* L. C) *Withania somnifera* (L.) Dunal, D). *Pinus roxburghii* Sarg, E) *Murraya koenigii* (L.) Spreng. F) *Psidium guajava* L. G) *Azadirachta indica* A. Juss H) *Phyllanthus emblica* L. I) *Euphorbia hirta* L, J) *Mentha longifolia* L, K) *Hibiscus rosa-sinesis* L, L) *Ricinus communis* L, M) *Ocimum tenuiflorum* L. N) *Terminalia chebula* (Retz.) O) *Neolamarckia cadamba* Roxb. P) *Bryophyllum pinnatum* (Lam.) Oken Q) *Cassia fistula* L. R) *Rauvolfia serpentina* Benth. ex Kurz

also cured by the tribal healers (Fig. 5A). Most of the documented plant species belong to Least Concern (67%) category of IUCN Red List, but some species also fall under the Critically Endangered (2%) and Endangered (4%) category (Fig. 5B). Species like Withania

somnifera is now categorized under the need due care in the future in order to save them Endangered category [29]. These plant species from their extinction.



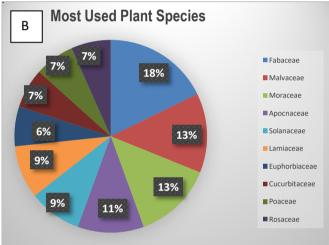


Fig. 3. (A) Family by number of species and (B) percentage of most used families by the Buksa tribe for the preparation of medicines

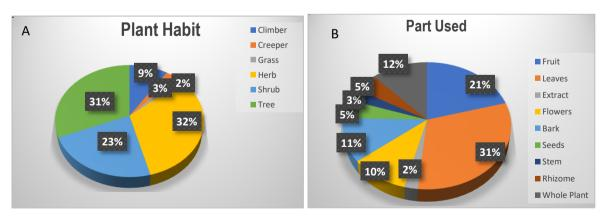


Fig. 4. (A) The image represents the habit of plant; (B) Different parts of the plant used by the Buksa tribe for the preparation of the medicine

Table 1

Common name	Botanical name	Family	Habit	Part used	Disease cured	Status
Gunja	Abrus precatorius L.	Fabaceae	Climber	Whole	Leukoderma, Oil extract from leaves used for hair growth, Seed powder for intestinal worms	LC
Kanghai	Abutilon indicum (L.) Sweet	Malvaceae	Herb	Whole	Ulcers, Headaches, for safe and quick pregnancy the dried powder is given to the bride before 6 months.	LC
Babool	Acacia nilotica L.	Fabaceae	Tree	Bark/ Twigs	Oral and Dental hygiene	LC
Chirchira	Achyranthes aspera L.	Amaranthaceae	Herb	Roots, Flower	Root powder for effective sperm immobilization, and sperm viability. Dog-bite, Dysentery	NE
Meethavish	Aconitum lethale Griff.	Ranunuculaceae	Shrub	Roots	Amnesia, Skin problems	LC
Bacch (Sweet Flag)	Acorus calamus L.	Acoraceae	Herb	Roots	Diarrhoea, Rib pain	LC
Basinghu/ Basaka	<i>Adhatoda vasica</i> Ness	Acanthaceae	Herb	Whole	Cough, Asthma, Nasal congestion, heavy menstruation	LC
Bel patri	Aegle marmelos (L.) Correa	Rutaceae	Tree	Leaves, Fruit.	Important as used in the worship of Shiva. Fruits edible and used to cure stomach ache.	NT
Siris/Shreesh	Albizia lebbeck (L.) Benth.	Fabaceae	Tree	Whole	Bark decoction is used as gargle, Twig for brushing teeth, Flower for migraine, Leaves for skin lesions	LC
Piyaz (Onion)	Allium cepa L.	Amaryllidaceae	Herb	Bulb	Dandruff, Spice, good for liver and heart	LC
Lehsun (Garlic)	Allium sativum L.	Amaryllidaceae	Herb	Bulb	Intestinal infection, Dysentery, Shortness of breath.	LC
Satyanashi	Argemone mexicana L.	Papaveraceae	Herb	Flower	Warts, skin diseases, leprosy	LC
Kathal	Artocarpus heterophyllus Lam.	Moraceae	Tree	Fruit	Asthma, ringworm, heal cracking of the feet, diabetes, gall stones.	NE
Sitawar/Satawar	Asparagus racemosus Wild.	Asparagaceae	Climber	Roots	Diarrhoea	EN
Neem	<i>Azadirachta indica</i> A.Juss	Meliaceae	Tree	Leaves	Ulcers, Skin diseases, Antiworm, Antibacterial, Anticlotting	NE
Brahmi	Bacopa monnieri (L,) Wettst.	Plantaginaceae	Herb	Whole tree	Mental compliance, headache, skin disease	LC

Common name	Botanical name	Family	Habit	Part used	Disease cured	Status
Vajradanti/	Barleria prionitis L.	Acanthaceae	Shrub	Fruit/Flower/	Black Cough, Weakness, increase appetite, cures	NE
Porcupine flower				Bark/Leaves	swollen and bleeding gums	
Pashana Bheda or	Bergenia ciliata	Saxifragaceae	Herb	Roots	Kidney Stone, fever, dysentery	NE
Patharphor Buti	(Haw.) Sternb.					
Bhojpatra	Betula utilis D.Don	Betulaceae	Tree	Bark/Leaves	Nose bleeding, Dysentery, Diarrhoea.	NE
Semal	Bombax ceiba L.	Malvaceae	Tree	Fruit/Flower	Dysentery/Diarrhoea	LC
Patharchatta	Bryophyllum pinnat um (Lam.) Oken	Crassulaceae	Herb	Leaves	Kidney Stone	NE
Palash	Butea monosperma (Lam.) taub.	Fabaceae	Tree	Flowers	Eye, Chronic fever, Leucorrhoea, leprosy, gout etc	LC
Aankda/aak	Calotropis gigantea (L.) Dryand.	Apocynaceae	Shrub	Whole tree	Anti-inflammatory, wound healing, worm infestations, eczema	LC
Rakta Ark/aak	Calotropis procera (Aiton) Dryand	Apocynaceae	Shrub	Whole tree	Eye tonics, eczema, wound healing	LC
Bhang	Cannabis sativa L.	Cannabaceae	Herb	Leaves	Diarrhoea, Headache	LC
Amaltash	Cassia fistula L.	Fabaceae	Tree	Root/Bark/ fruits	Migraine, Chest pain, Blood dysentery, Bark is used in skin complaints, fruit in Rheumatism.	NE
Deodar	Cedrus deodara (Roxb. ex D.Don) G.Don	Pinaceae	Tree	Resin/Stem	Bowel, rheumatism, piles, fever	LC
Salera	Celosia argentea L.	Amaranthaceae	Herb	Seed/leaves	Diarrhoea, Dysentery	LC
Gotu kola	Centella asiatica (L.) Urb.	Apiaceae	Herb	Whole	It boosts memory, removes stains from teeth's, cure skin diseases.	LC
Bathua	Chenopodium album L.	Amaranthaceae	Herb	Leaves	Constipation, Cleaning of Stomach	NE
Safed Musli	Chlorophytum borivilianum Santapau & R.R.Fern	Asparagaceae	Herb	Leaves	Spermatohorrhoea, Energy booster.	CE
Kapoor	Cinnamomum camphora	Lauraceae	Tree	Leaves	Skin problems	
Dalcheeni/kikhudu	Cinnamomum zeylanicum	Lauraceae	Tree	Bark	Sore throat, common cold	LC
Kaduri/Kundru	Coccinia grandis	Cucurbitaceae	Climber	Fruits	Anti-diabetic, good for liver	LC
					· •	

Common name	Botanical name	Family	Habit	Part used	Disease cured	Status
	(L.) Voigt					
Jaljamuni/Bajerbel	Cocculus hirsutus L.	Menispermaceae	Shrub	Leaves	Dysentery, Diarrhoea	LC
Shankhpushpi	Convolvulus pluricaulis Forssk	Convolvulaceae	Herb	Whole tree	Increasing brain memory, headache, stress	VU
Dhaniya	Coriandrum sativum L.	Apiaceae	Herb	Leaves and Seeds	Leaves as a vegetable and in chutneys, seeds as a spice.	LC
Baana/Barna	Crateva adansonii DC.	Capparaceae	Tree	Leaves	Rheumatism	LC
Kala bel/Dudh bel	Cryptolepis dubia (Burm.f.) M.R. Almeida	Apocynaceae	Shrub	Bark	Rheumatism	LC
Kakdi	Cucumis sativus L.	Cucurbitaceae	Creeper	Fruit	Thrust, Burning sensation	NE
Kali Musli/shyam Musli	Curculigo orchioides Gaertn.	Hypoxidaceae	Herb	Roots	Testosterone enhancer	NT
Jangali haldi	Curcuma longa L.	Zingiberaceae	Herb	Rhizome	Skin disorders, injury, Indigestion, Heart problems.	LC
Aakash Bel/Amarbel	Cuscuta reflexa Roxb.	Convolvulaceae	Climber	Leaves/roots	Pneumonia, Bilious disorder	LC
DubhGhas/Dubh	Cynadon dactylon (L.) Pers.	Poaceae	Creeper	Whole tree	Rheumatism, Nasal bleeding, Dysentery	NE
Murya ghaas	Cyperus rotundus L.	Cyperaceae	Herb	Rhizome	Diarrhoea, Bowel disorder	LC
Makdaghas	Dactyloctenium aegyptium (L.) Wild	Poaceae	Grass	leaves	Wounds and ulcers	LC
Sheesham	Dalbergia sissoo Roxb. Ex DC.	Fabaceae	Tree	Leaves	Dysentery, diarrhoea	LC
Dhatura	Datura stramonium L.	Solanaceae	Shrub	Fruit	Headaches, menstural cramps, Asthma	LC
Suralu/ Varahikanda	Dioscorea bulbifera L.	Dioscoreaceae	Climber	Rhizome	Improves sperm quality, digestion strength, immunity	LC
Bringhraj	Eclipta prostrata (L.) L.	Asteraceae	Herb	Seed oil	Hair	LC
Bari Dudhi	Euphorbia hirta L.	Euphorbiaceae	Herb	Extract	Antimalarial, Antifertility, Diarrhoea, Asthma	LC
Naagdon	Euphorbia	Euphorbiaceae	Shrub	Extract	Diarrhoea, Antimalarial, Asthma	LC

Common name	Botanical name	Family	Habit	Part used	Disease cured	Status
	Tithymaloides L.	<u>-</u>				
Faguda/Dimru	Ficus auriculata Lour.	Moraceae	Tree	Bark	Hydrophobia	LC
Bargad/Banyan	Ficus benghalensis L.	Moraceae	Tree	Roots/Leaves/ Latex/Bark	Sexual problems, Women infertility, leukorrhea, Anti diabetic	NE
Gular/Fig	Ficus racemose L.	Moraceae	Tree	Latex	Cuts, Boils, Muscular pain, pimples, Scabies, Mouth Ulcers	LC
Peepal	Ficus religiosa L.	Moraceae	Tree	Fruit/leaves/b ark	Spermatohorrhoea, Nausea, Diarrhoea	LC
Agnishikha/Indra- pushpi	Gloriosa superb L.	Colchicaceae	Climber	Leaves	Asthma, juice is effective against lice	LC
Bhimal	<i>Grewia optiva</i> J.R. Drumm. Ex Burret	Malvaceae	Shrub	Bark	Shampoo	LC
Marora/ Marorphali	Helicteres isora L.	Malvaceae	Shrub	Fruit	Dysentery, Diarrhoea	LC
Ken/kemuk/kushta/ Crepe Ginger	Hellenia speciosa (J.Koenig) Govaerts	Zingiberaceae	Herb	Root	Rheumatism	NE
Gurdhal	Hibiscus rosa- sinensis L.	Malvaceae	Shrub	Flower	Hairfall, painful menstruation	LC
Inderjoo	Holarrhena Pubescens Wall. ex G.Don	Apocynaceae	Shrub	Whole tree	Stomach disorder	NE
Papri/Kanju	Holoptelea integrifolia (Roxb.)	Ulmaceae	Tree	Seed oil	Rheumatism	NE
Akhrot	Juglans regia L.	Juglandaceae	Tree	Fruits, Leaves	Memory enhancer, prevent blood clotting, leaves along with small twigs are used as toothbrush.	LC
Vasa/ Basinga	Justicia adhatoda L.	Acanthaceae	Shrub	Leaves/flower	Haemorrhage, fever, cough, asthma	LC
Bhondara/ Bakli/Jarul	Lagerstroemia parviflora Roxb.	Lythraceae	Tree	Leaves	Fungitoxic	LC
Gumma (Dron- pushpi)	Leucas aspera (Willd.) Link.	Lamiaceae	Herb	Flower	Stomach disorders	LC
Mahua	Madhuca longifolia (J.Koenig ex L.)	Sapotaceae	Tree	Flower	Diarrhoea, Headache	LC

Common name	Botanical name	Family	Habit	Part used	Disease cured	Status
	J.F.Macbr.					
Aam	Mangifera indica L.	Anacardiaceae	Tree	Bark/Fruit	Rheumatism, Dysentery	LC
Bakayan	<i>Melia azedarach</i> Linn	Meliaceae	Tree	Leaves	Kidney stones	LC
Pudina	Mentha longifolia (L.) L.	Lamiaceae	Herb	Leaves	Stomach cramps, Acidity, Skin cleanser.	LC
Sharmili/Chuimui/L ajvanti	Mimosa pudica L.	Fabaceae	Shrub	Whole tree	Dysentery, Heartburn	LC
Karela	Momordica charantia L.	Cucurbitaceae	Climber	Fruit/Leaves	Jaundice, for healthy liver, measles, scabies	LC
Sehjan/sarojna/mo ringa	<i>Moringa oleifera</i> Lam.	Moringaceae	Shrub	Fruit/flower	Sugar, Antifungal Hair care.	LC
Shehtoot	Morus alba L.	Moraceae	Shrub	Fruits/Leaves	Good for Liver	LC
Gandhela/Curry patta	<i>Murraya koenigii</i> (L.) Spreng.	Rutaceae	Shrub	Stem/bark/Lea ves	Boils, Dysentery, Diarrhoea	NE
Kela	Musa acuminata L.	Musaceae	Climber	Bud/Fruit	Useful in Bile, Antioxidant	LC
Jatamansi	Nardostachys Jatamansi (D.Don) DC	Caprifoliaceae	Herb	Root/rhizome	Hair growth, Decoction	CE
Cadamba	Neolamarckia cadamba (Roxb.)	Rubiaceae	Tree	Fruit/Leaves/b ark	Diabetes, extract of leaf and bark is used to cure the skin infection	LC
Tambakku/tobacco	Nicotiana rustica L.	Solanaceae	Shrub	Leaves	Ring worm, Scorpion stings	NE
Haar Singhaar	Nyctanthes arbor- tristis L.	Oleaceae	Shrub	Leaves/Flower s	Decoction for malaria, intestinal worms etc. also used for hair growth	NE
Tulsi	Ocimum tenuiflorum L.	Lamiaceae	Herb	Leaves	Headache/stomach disorders	LC
Bhilmori/Changeri/ chalmori	Oxalis corniculata L.	Oxalidaceae	Creeper	Leaves	Vitamin C, Jaundice, Insomnia	LC
Amla	Phyllanthus emblica L.	Phyllanthacae	Tree	Fruit	Antioxidant, Hair growth.	LC
Chir	<i>Pinus roxburghii</i> Sarg.	Pinaceae	Tree	Resin/Stem	Boils, Bone fracture, skin disorder, ulcer	NT
Kuttaghas	Polypogon monspeliensis L.	Poaceae	Grass	Roots	To cure mouth ulcers	LC

Common name	Botanical name	Family	Habit	Part used	Disease cured	Status
Aaru	Prunus persica (L.) Batsch	Rosaceae	Tree	Seed oil, Leaves	Rheumatism, dysentery	NE
Amrood	Psidium guajava L.	Myrtaceae	Tree	Leaves/Fruit	Leaves along with leaves of Sissoo and babool are used in curing of Sugar	NE
Jungli Nashpati	<i>Pyrus pashia</i> Buch. -Ham. ex D.Don	Rosaceae	Tree	Fruit	Conjunctivitis, constipation	LC
Sarpgandha	<i>Rauvolfia</i> <i>serpentina</i> Benth. ex Kurz	Apocynaceae	Shrub	Root/Fruits	Snake Bite, Arthritis Pain, Fever	EN
Arandi	Ricinus communis L.	Euphorbiaceae	Shrub	Root	Rheumatism	NE
Gulab/rose	Rosa alba L.	Rosaceae	Climber	Leaves	Skin wounds	LC
Bhilao	Semecarpus anacardium L.f.	Anacardiaceae	Tree	Seed	Rheumatism	NE
Bala/Barial/Jangli Methi	Sida cordifolia L.	Malvaceae	Herb	Whole	Numbness, Muscular pain, joint pain.	LC
Makoi	Solanum nigrum L.	Solanaceae	Herb	Whole plant	Skin diseases, ulcers, dysentery.	NE
Pili-dudhi	Sonchus arvensis (L.) Hill	Asteraceae	Herb	Extract	Plant extract is applied to fresh injuries.	LC
Jamun	Syzygium cumini (L.) Skeels	Myrtaceae	Tree	Fruit	Immunity, bones strengthening, Asthma.	LC
Genda	Tagetes erecta linn	Asteraceae	Shrub	Flower and leaves	Asthma, Cough, leaves powder is given to treat scanty urination	LC
Arjun	<i>Terminalia arjuna</i> (Roxb.) ex DC. Wight and Arn	Combretaceae	Tree	Bark	Bone fracture, dysentery	NE
Bahera	Terminalia bellirica (Gaertn.) (Roxb.)	Combretaceae	Herb	Leaves	Diarrhoea	DD
Harad	Terminalia chebula (Retz.)	Combretaceae	Tree	Fruit	Stomach disorder	LC
Giloy	Tinospora cordifolia (Wild.) Miers	Menispermaceae	Climber	Stem/branch	Pneumonia/fever/cold	VU
Santhi (sweet punarnava)	Trianthema portulacastrum L.	Aizoaceae	Herb	Roots/leaves	Stomachic laxative/ Anaemia	LC

Common name	Botanical name	Family	Habit	Part used	Disease cured	Status
Gokhru (Puncture	Tribulus terrestris	Zygophyllaceae	Shrub	Fruit/flower/ro	Kidney stone, piles, hormone secretion, urinary	LC
vine)	L.			ots	problems	
Prishthaparni/Pitha	Uraria picta (Jacq.)	Fabaceae	Herb	Whole tree	Healing fractured bones, Gonorrhea, Sexual	LC
van	Desv.ex DC				health	
Sambhalu /	Vitex negundo L.	Lamiaceae	Shrub	Root/Leaves/fr	Rheumatism, Arthritis, Anthelmenthic, Sprain, Eye	LC
Sinwali/nirgandi				uit	inflammation	
Ashwagandha	Withania somnifera	Solanaceae	Herb	Fruit/roots	Stress resistant, immune system, supports healthy	EN
	(L.) Dunal				back and joints	
Adrak	Zingiber officinale	Zingiberaceae	Herb	Rhizome	Cough, Cold	LC
	Roscoe					
Ber	Ziziphus mauritiana	Rhamnaceae	Shrub	Bark	Diarrhoea	LC
	Lam.					

\*\*NT- Near Threatened, LC -Least Concern, DD - Data deficient, CE - Critically Endangered, EN- Endangered, VU - Vulnerable\*\*

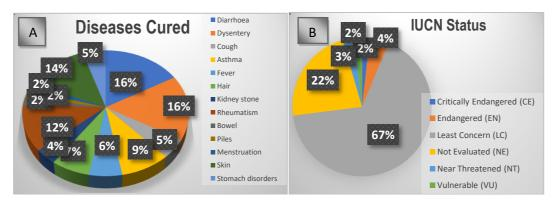


Fig. 5. (A) Image represent the percentage-wise different diseases cured by Buksa tribe (B) Represents the status of the plant species according to IUCN red list categories

In this study it was noticed that the majority of the tribals are lacking the knowledge of their community, they are busy with other chores. Only elderly persons have knowledge of the plants and its associated knowledge. It came to the knowledge that the younger generation is not interested in keeping this knowledge as they find it not useful due to the allopathic system of medicine. Most of the tribals are poor and they just wanted to get money in order to get food two times a day. Some tribals migrated from the area to new areas in search of work and education for their kins. When asked to the traditional healers about the passing of traditional knowledge from one generation to another, they replied that the younger generation finds it difficult to learn the process and said that it is a waste of time as people use the modern practices in order to cure the disease so it is a waste of time to learn these traditions. At first the traditional healers hesitated to share their experience with us as they thought that by sharing this, the impact of their medicines will decrease.

### 4. CONCLUSIONS

The Buksa, known for their medicinal plants and exorcism practices, are today in a state of dilemma that whether to keep it or not. The use of medicinal plants in this tribal community used to be best but it is very sad that this glorious knowledge is declining rapidly. Therefore, it is the need of the hour to document the indigenous medicinal knowledge of the tribals in order to use it in the future. The study suggests to provide training to the youth of the tribals and also to other people in order to save the traditional knowledge.

### **ACKNOWLEDGEMENT**

Authors acknowledge the cooperation of Buksa community of the studied area who have participated in the field survey and provided valuable information of ethnobotanical plants. We are grateful to all the staff of Maaty Organization for their kind support and encouragement during the study. Finally, we express our sincere thanks to Director and faculty of Environmental Science department, Alpine group of Institutes, Dehradun for help during study.

## **CONSENT**

As per international standard or university standard, respondents' written consent has been collected and preserved by the author(s).

### **COMPETING INTERESTS**

Authors have declared that no competing interests exist.

### **REFERENCES**

- 1. Prance GT. What is ethnobotany today? J. Ethnopharmacol. 1991;32:209-216.
- Qureshi RA, Ahmad & Ishtiaq M. Ethnobotanical and phytosociological studies of the tehsil Gujar Khan district Rawalpindi. Asian J. Plant Sci. 2006;5:890-893.
- 3. Sen SR Chakraborty B De & Devanna N. An ethnobotanical survey of medical plants used by ethnic people in West and South district of Tripura, India. J. For. Res. 2011;22:417-426.
- 4. Harshberger JW. Some new ideas; the plants cultivated by aboriginal people and used in primitive commerce. The Evening Telegraph (Daily), Philadelphia. 1895; 63:2.
- Jain SK. Ethnopharmacology and Drug Development. In: Ethnobotany and Search for New Drugs, Chadwick, DJ. and U. march (Eds.). John Wiley and Sons, New York, USA. 1994;153 ISBN-13:978-0471950240.
- Origin of Vedas. Origin of Ayurveda | National Health Portal of India (nhp.gov.in); 2015.
- 7. The Amchi tradition: a holistic approach towards wellbeing- Sartic Aersang; 2015. Available:https://www.reachladakh.com/ne ws/oped-page/the-amchi-tradition-a-holistic-approach-towards-wellbeing
- 8. Sharma, Jyotsana, Painuli R. Plants used for the treatment of Rheumatism by the Bhoxa tribe of District Dehradun, Uttarakhand, India. Int. J. Med. Arom. Plants. 2011;1:2249-4340.
- Kumar M, Sheikh MA, Bussmann RW. Ethnomedicinal and ecological status of plants in Garhwal Himalaya, India. Journal of Ethnobiology and Ethnomedicine. 2011;7:32.
  - DOI: 10.1186/1746-4269-7-32.
- Pei SJ. Ethnobotany and sustainable uses of plant resource in the HKH mountain region. In: Proceeding of the Planning workshop on ethnobotany and its application to conservation and community development in the Hindukush Himalayan (HKH) region. 1995;75-80.

- Kala, Chandra Prakash. Current status of medicinal plants used by traditional Vaidyas in Uttaranchal State of India. Ethnobotany Research and Applications. 2005;3:267-278.
   DOI: 10.17348/era.3.0.267-278
- Bajpai O, Kumar A, Mishra AK, Shau N, Pandey J, Behera SK, Chaudhary LB. Recongregation of tree species of Katernai ghat wildlife sanctuary, Uttar Pradesh, India. J. Biodiverse, Environ. Sci. 2012a;2:24-40.
- 13. Census 2011-2022.
  Available:https://www.census2011.co.in/census/state/uttarakhand.html.
- 14. Hasan A. The Buxas of the Tarai, Delhi: D.K. Publishers: 1972.
- Hasan A. The Buxas of the Tarai: A study of their Socio-economic disintegration. Delhi: B.R. Publishing Corporation; 1979.
- A book on Boksa Jan Jagriti by Sh. Darshan Lal (Head Buksa Janajati Samiti); 2022.
- Williams GRC. Memoirs of Dehradun; 1874.
- Crook W. Tribes and castes of North West Provinces of India. Delhi: Cosmo Publications 1973.
- Bisht BS, Bhoksa Janajati: Niwasthan, Arthvyavastha Evam Samaj. In Uttaranchal: Grameen Samudaya. Almora: Shree Almora Book Depot. 1997;177-226 (Hindi).
- 20. Padhye MD, Deshmukh VK, Tiwari VJ. Ethnobotanical study of Kokru tribe of Amravati District of Maharashtra State, India. Int. J. Journal of pharmacog. 1992;30:117-20.
- Katewa SS, Chaudhary BL, Jain A. Folk herbal medicines from tribal area of

- Rajasthan, India. J. Ethnopharmacol. 2004:92:41–46.
- 22. Bishen Singh Mahendra Pal Singh In Das AP. (Ed.) Perspectives of Plant Biodiversity. 635–644. Dehradun.
- 23. Mehra A, Bajpai O, Joshi H, Diversity, utilization and sacred values of ethnomedicinal trees of Kumaun Himalaya. Trop. Tree Res. 2014;1:80-86.
- 24. Vidyarathi LP, Tribal Ethnography of the Himalayas. In 'Rise of Anthropology in India Vol-I' Delhi: Concept Publishing Company. 1978;30-138.
- 25. Rama Murthy K, Ethnobotany and distribution of wild and cultivated genetic resources of Cucurbitaceae in the Eastern Ghats of Peninsular India: 2013.
- 26. Semwal DP, Bhatt KC, Mamgain A, Uniyal PL & Bahuguna YM. Role of potential ethno-medicinal plants resources of Kalimath Valley (District Rudrprayag) Uttarakhand in health care. Medical Plants. 2013;5:225-230.
- Uniyal SK, Awasthi A, Rawat GS. Traditional and ethnobotanical uses of plants in Bhagirathi valley (Western Himalaya). Indian J. Tradit. Knowl. 2022;1:7-19.
- Martin (Ethnobotany A methods manual),
   Martin 1995 (Ethnobotany A Methods Manual)
   PDF | PDF | Ethnobotany |
   Conservation Biology (scribd.com)
- Aslam S, Raja NI, Hussain M, Iqbal M, Ejaz M, Ashfaq D, Fatima H, Sha, MA, Abd-Ur-Rehman, Ehsan M. Current Status of Withania somnifera (L.) Dunal: An Endangered Medicinal Plant from Himalaya. American Journal of Plant Sciences. 2017;8:1159-1169. DOI:https://doi.org/10.4236/ajps.2017.850

© 2023 Kumar et al.; This is an Open Access article distributed under the terms of the Creative Commons Attribution License (http://creativecommons.org/licenses/by/4.0), which permits unrestricted use, distribution, and reproduction in any medium, provided the original work is properly cited.

Peer-review history:
The peer review history for this paper can be accessed here:
https://www.sdiarticle5.com/review-history/95405