

Journal of Agriculture and Ecology Research International

20(1): 1-17, 2019; Article no.JAERI.52497

ISSN: 2394-1073

Ethno Veterinary Medicine and Common Diseases of Chicken Producers in Western Zone of Tigray, Northern Ethiopia

Shishay Markos^{1*}

¹Humera Agricultural Research Center, Tigray Agricultural Research Institute, P.O.Box 492, Mekelle, Tigray, Ethiopia.

Author's contribution

The sole author designed, analysed, interpreted and prepared the manuscript.

Article Information

DOI: 10.9734/JAERI/2019/v20i130096

Editor(s)

(1) Dr. Nhamo Nhamo, Associate Professor, Zimbabwe Open University, Zimbabwe.

Reviewers:

(1) Lew Kan Sprenger, Brazil.

(2) Faisal Hussnain, University of Veterinary and Animal Sciences, Pakistan. Complete Peer review History: http://www.sdiarticle4.com/review-history/52497

Original Research Article

Received 08 September 2019 Accepted 11 November 2019 Published 03 December 2019

ABSTRACT

A survey was conducted in three agro-ecologies of western zone of Tigray from June to September 2019 with the aim of identification of common poultry diseases and ethno veterinary practices. Multi stage sampling procedures were employed to select were das, sample kebeles and respondents in which three rural were das were selected by purposive sampling technique; stratified purposive techniques were employed to select nine sample kebeles, purposive random sampling techniques were used to select a total of 385 respondents and random sampling was employed to select chickens for ectoparasites identification. A pretested semi-structured questionnaire was employed to generate data. Descriptive statistics of frequency procedures of SPSS version 22 was used to analyze the survey data. Kruskal- Wall's test option of Non-parametric test of SPSS 22 was employed to test proportion difference of each qualitative variable among the altitudes. Newcastle disease (27.79%), salmonella pullorum (25.45%), Coccidiosis (22.08%), fowl typhoid (10.95%), fowl cholera (7.53%), fowl pox (4.68%) and infectious Coryza (1.56%) were the major economically important infectious diseases that devastate village chicken production in the study area. A chicken mite (54.3%) was the most prevalent ectoparasites followed by lice (25.2%) and fleas (14.5%) while tick (6%) was the least prevalent ectoparasites. Forty-three medicinal plant species belonging to 30 families were identified and documented. Fabaceae and Rutaceae, the most dominant plant families, were represented by seven (16.28%) and four species (9.3%), respectively. Herbs (41.38%) and tree (47.4%) were the major growth forms of the medicinal plant species used for chicken diseases' treatment and ectoparasites prevention, respectively. Leaf was the most frequently used plant parts for the preparation of remedies for chicken diseases' treatment (41.38%) and ectoparasites' prevention (57.9%). In conclusion, chicken producers used ethno veterinary medicine plant species for chicken health management in the study area. Further studies should be conducted to evaluate safety, toxicity, standardize dose and efficacy of the medicinal plant species. Moreover, species composition of the identified infectious diseases and parasites and its associated risk factors should be conducted.

Keywords: Chicken; diseases; ectoparasites; ethno veterinary practices; medicinal plant.

1. INTRODUCTION

Keeping poultry particularly domestic chickens is the backbone economy base of poor households in developing countries like Ethiopia and the world as a whole. Village chicken production is globally recognized as a strategy for capital build up, food security attainment and malnutrition, poverty and hunger reduction among small scale households owing to their short reproduction cycles and low input requirement for production [1]. They also have social, cultural and religious importance, along with their role in improving growth and mental development, school performances and labor productivity and reduce the likelihood of illness among the small-scale farmers' children through diversification of consumable foods [2]. On top of these merits, poultry serves as a scaling-up enterprise to larger livestock species [3] and considered as the entry point for poverty reduction" and gateway to national food security [4].

Ethiopia has approximately 56.06 million indigenous chicken of non-descriptive breeds accounting for 88.19% of total poultry population, hybrid chicken for 5.36% and exotic breeds for 6.45% [5]. 99% of them are raised under the traditional backyard system of management. while 1% is under intensive management system. [6,7]. About 62.8% of total annual egg production comes from village chickens [5]. However, their contributions to farm households and rural economies are disproportional compared to their figures. This is mainly due to poor management systems and other constraints. The high incidence of disease is one of the principal constraints that hinder chicken productivity in Ethiopia.

Ethno veterinary medicine is an indigenous animal health care system that includes the traditional beliefs, knowledge, skills, methods and practices of a given society [8]. The conventional veterinary medicines are not well

developed in Ethiopia, and the modern drug supply and services are very limited. Nowadays, ethno veterinary medicine is widely practiced by poor village farmers in different corners of Ethiopia as it is economical, culturally acceptable and ecological sound, and the coverage of modern medical services is limited.

Assessment and documentation of ethno veterinary medicines and practices are very crucial for ensuring sustainable utilization and conservation, and development of guidelines on ethno veterinary medicine usage and dosages; this can be used as input for further pharmacological and phytochemical studies. Few ethno veterinary studies have been conducted in Ethiopia [9,10,11,12,13,14,15,16,17,18,19]. However, management and health care situations as well as ethno veterinary medicines and practices of chicken producers of western zone of Tigray are not studied and compiled. Therefore, this study was designed with the aim of identification of common poultry diseases and ethno veterinary medicines and practices used in the rural districts of western zone of Tigray.

2. MATERIALS AND METHODS

2.1 Study Area

The study was conducted in three agro-ecologies (lowland, midland and highland) represented by three rural districts (Kafta Humera, Welkait, and Tsegede) of western zone of Tigray Regional State of Ethiopia. The altitudes of lowland, midland and highland are <1500, 1500-2500, and >2500 masl, respectively. The geographical location of the zone is 13°42′ to 14°28′ north latitude and 36°23′ to 37°31′ east longitude. The annual rainfall of the zone ranges from 600 to 1800 mm, while the annual temperature ranges from 27°C to 45°C in lowland and 10°C to 22°C in midland and highland. The study zone has an area of 1.5 million hectares and its altitude ranges from 500 to 3008 masl.

2.2 Sampling Techniques

Three rural (welkait, Tsegede & Kafta Humera) weredas were purposely selected. Stratified random sampling was employed to stratify kebeles (smallest administrative unit in Ethiopia) into lowland, midland, and highland. Based on the village poultry population density, chicken production potential and road accessissibilty. four, three and two kebeles were purposely selected from lowland, midland and highland agro-ecological zones, respectively. A total of 385 farmers who keep a minimum of three and above local chickens were selected from household package beneficiary's registration book of each selected kebele using purposive random sampling technique. The number of respondents per each sample kebeles was determined by proportionate sampling technique based on the households' size of the sample kebeles. A total of 385 chickens (one per a household) were selected randomly from chickens of selected farmers to study chicken ectoparasites' prevalence.

2.3 Sample Size Determination

The required total respondents were determined using the formula by Cochran [20] for infinite population (infinite population \geq 50,000).

$$N_0 = Z^2 pq/e^2$$

Where

 N_{o} = required sample size

- Z^2 = is the abscissa of the normal curve that cuts off an area at the tails $(1-\alpha)$ (95%=1.96)
- e = is the margin of error (eg. ±0.05% margin of error for confidence level of 95%)
- p = is the degree of variability in the attributes being measured refers to the distribution of attributes in the population

q= 1-p.

The numbers of respondents (farmers) per single selected kebele were determined by proportionate sampling technique as follows:

W= [A/B] x N_o, where **A=**Total number of households (farmers) living per a single selected kebele, **B=** Total sum of households living in all selected sample kebeles and N_o = the total required calculated sample size

2.4 Data Collection

Data on common diseases and ectoparasites of village chicken productions, availability and access to veterinary services and ethno veterinary medicines and practices were collected through individual interviews using -structured pretested well questionnaire consisting of open and close -ended questions. The collected data on ethno veterinary practices included local names of plant used, application methods, parts of the plant used, growth habit, plant families, conditions of the plant used (dry or fresh) and other non- plant materials used for treatments. The scientific names of the identified plants were identified in consultation with experienced forestry professionals. Identified symptoms of each poultry disease during individual interview was translated in to its respective common name based on the case book records of poultry diseases in the prevailing Animal Health Clinics of the study area. This was done with the involvement of the experienced veterinarians. Ectoparasites were collected from different body parts of the sampled chickens and classified according to the book "Helminthes, Arthropods and Protozoa of Domestic Animals" [21].

2.5 Data Analysis

Descriptive statistics of frequency procedures and cross-tabulation of SPSS version 22 was used to analyze the collected survey data. The Kruskal-Wallis Test option of the non-parametric tests of SPSS was employed to test the effects of the agro-ecology on the proportion of each qualitative survey data.

3. RESULTS

3.1 Poultry Diseases and Treatment Practices of Chicken Producers

Seven economically important diseases of chickens identified in the study zone (Table 1). Among these two viral, four bacteria and one protozoal disease of chickens were identified in the study area. Newcastle disease, *Salmonella pullorum* and Coccidiosis were the principal chicken diseases that hindered chicken production in the study zone (Table 1).

The result indicated that 87.27% of the respondents had practices of treating diseased chickens while 12.73% of them did not practice. Out of the respondents who had chicken treating practices, 75.58% of them treated their chickens

using traditional treatment types (Table 2). Overall, access to veterinary governmental or private) clinics seemed to be very adequate (88.8%) but limited to providing diagnosis and drug provision services of chickens in the study area (Table 2). The respondents replied that they always ask any veterinarian to give drugs and diagnosis services for chickens but they do not still get feedback of both services in the prevailing veterinary clinics of the study area. Respondents considered these veterinary clinics of the study area as center of advisory services for chickens. Almost all respondents (99.7%) had not vaccinated their chickens while the remaining 0.3% of them had recently vaccinated chickens against Newcastle disease and fowl pox in the study area.

Sixteen percentage of the respondents used Oxytetracycline 20% powder as drug of choice which was directly purchased from either private or governmental clinics to treat chickens (Table 3). However, none of the respondents who used Oxytetracycline were aware of appropriate dose rate and they simply adjusted according to their perception of the severity of the diseases. uses of human antibiotic Furthermore, preparations including Tetracycline, Amoxicillin, and Ampicyline and chloroquine tablet to treat different chicken diseases were also observed (Table 3). Oxytetracycline /leshlesh/ injection prepared for treatment of large animals was also used to treat chicken in the study zone. However, the dose rates of the human antibiotics and Oxytetracycline prepared for large animals used for treating chicken diseases based on the dose rates adjusted for human and large animals.

3.2 Ethnoveterinary Medicinal Plants

Different medicinal plant species used for treatment of chicken diseases were identified with in details on their traditional application methods, plant parts used, growth habit, local name, scientific name, family name and disease treated (Table 4). The study revealed that Western Tigray harbor about 29 medicinal plant species used against seven chicken diseases, which were distributed across 22 families (Table 4). About 37.9% of these traditional medicinal plant species belong to four families, and the family Rutaceae took the lion's share with four plant species (13.8%). Fabaceae had three plant species (10.3%) while Alliaceae and Myrtaceae each had two plant species (6.9%). The remaining 18 families were represented by one plant species each. Chicken producers used table salt for treating diseased chickens with

Salmonella pullorum, Newcastle disease, Coccidiosis, fowl typhoid, fowl cholera, infectious Coryza and fowl pox through dissolving with water and given as drinking water (Table 5). Different non-plant materials such as butter, benzene, human hairs' oils and edible oils were frequently used to paint both the eyes and faces of the affected chicken by Newcastle disease, fowl cholera, infectious Coryza and fowl pox (Table 5).

3.3 Growth Habit and Parts of the Medicinal Plant Species

Analysis of the growth habits of the identified medicinal plant species indicated that herbs constitute the highest number of plant species (12 species, 41.38%) followed by trees (10 species, 34.48%), shrubs (4 species, 13.79%) and climbers (3 species, 10.34%) (Fig. 1 and Table 4). The analysis of the Ethnoveterinary preparations also showed that fresh leaves (41.38%) were the most frequently sought medicinal plant parts followed by fruits and all parts (17.24%), seed and bulb (10.34%) and rhizome (3.45%).

3.4 Chicken External Parasites and Traditional Prevention Mechanisms

Four external parasites of chickens were identified in the study zone (Table 6). Red chick mite (54.3%) was the most predominant external parasites followed by chicken lice (25.2%) and chicken fleas (14.5%) while chicken tick (6.0%) was the least predominant chicken external parasites that hindered chicken production in the study zone (Table 6). The study also indicated that nineteen medicinal plant species belonging to 14 families used for prevention of chicken external parasites were identified. About 36.8% of these medicinal plant species belong to two families and the family Fabaceae took the leading share with five plant species (26.3%). Combretaceae had two plant species (10.5%) while the remaining 12 families were represented by one plant species each (Table 6). Village chicken producers mainly used fresh leaves followed by both fresh leaves and stems and all parts of the medicinal plants to prevent chicken eternal parasites through smoking the poultry houses after cleaning (Table 6). The result of the study also indicated that chicken producers use fresh leaves of the plant species Azadirachta indica, Combretum Molle/Collinum, Cometes abvssinica and Petrolobium Stellatusm as bedding material in addition to external parasite prevention through smoking.

4. DISCUSSION

Newcastle disease, salmonella pullorum and Coccidiosis were the major chicken diseases that hindered chicken production in the study zone. This agrees with the findings of Meseret [22] who reported Newcastle disease (34.42%), infectious bronchitis (27.92%), external parasites (25.97%) Coccidiosis (11.69%) were the most economically important poultry diseases in Gomma wereda of Jimma zone. Similar results have been reported from Fogera district [23] and rift valley of Oromia [24] that Newcastle disease was found to be the most economically important poultry disease in both areas. Besides, Mazengia [25] also reviewed that Newcastle diseases, infectious bursal disease and Marek's diseases become serious threats to poultry production in Ethiopia. Yalelet et al. [26] also reported Newcastle disease (43.5%), Coccidiosis (30%), Ectoparasites (11%), Infectious Coryza (3%) were the most common chicken diseases south Wollo zone of Amhara region. In Nigeria, Adedeji et al. [27] also reported that Coccidiosis and Newcastle disease were the major diseases affecting poultry keeping in Ilesha west local government area of Osun state. In the same way, Zahradden et al. [28] also reported fowl pox (17.6%)fowl cholera (17.6%),Gumboro (11.8%). Newcastle disease (23.5%), fowl typhoid (23.5%) and Coccidiosis (5.9%) were the reported causes of disease incidences among farmers in the Taraba state of Nigeria. Chicken mite was the most predominant ectoparasites that affected chicken productivity in the study area. This disagreed with the findings of Assefa et al. [29], Firaol et al. [30], Belihu et al. [31] and,

Mekuria and Gezahagn [32] from Ethiopia and Sabuni et al. [33] from Kenya, and Lawal et al. [34] and Sadiq et al. [35] from Nigeria reported that lice was the most prevalent chicken ectoparasites. The difference between the current and previous findings may be due to variations in agro-climatic and geographic conditions, husbandry management practices, season of study, implemented methods of parasitic control practices, chicken breed or ecotypes and ectoparasites adaptability [29,32,36,37].

A total of 43 medicinal plant species belonging to 30 plant families have been documented in the current study. Among these, 24 of them have been only used to treat seven chicken diseases, 14 of them have been used for the prevention of four chicken ectoparasites and 5 of them have been used for both diseases' treatment and external parasites' prevention through smoking. Similar ethno veterinary studies conducted in Khyber Pakhtunkhwa, Pakistan [38], Central Anatolia, Turkey [39], in and around Gondar town [40], Enarji Enawga district of Amhara region [41], South Wollo zone of Amhara region [26], Selected districts of Ethiopia [42], Ada'a district of Afar region [43]. Dabo Hana district. Borena zone. Ethiopia [44], selected four districts of Jimma zone, Ethiopia [17] and Ankober district, North Shewa zone, Ethiopia [45] documented 50, 26, 68, 34,23, 49, 49, 106, 74 and 51 medicinal plant species respectively. These findings clearly showed the importance of plant based ethno veterinary remedies in the treatment of diseases of different livestock species in different corners of the world.

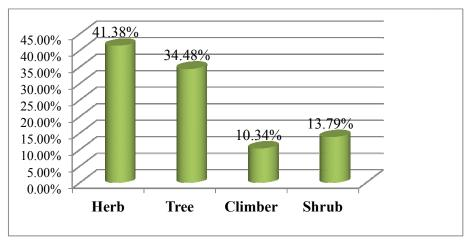


Fig. 1. Growth habit of ethnoveterinary medicinal plants identified in Western Tigray

Table 1. Common diseases of local chicken producers in Western Zone of Tigray

Disease name	Symptoms	Disease	Agro ecology					P-
		type	Lowland n (%)	Midland n (%)	Highland n(%)	Total n (%)		value
Prevalence of diseases							4.07(ns)	0.126
Salmonella <i>pullorum</i>	Yellowish green droppings (diarrhea)	Bacteria	45 (28.13)	34(25.95)	19 (20.21)	98 (25.45)		
Newcastle Disease	Upward neck erection, greenish diarrhea, star grazing, dullness	Viral	42(26.25)	37 (28.24)	28 (29.29)	107 (27.79)		
Fowl Typhoid	Loss of appetite, thirsty, yellowish diarrhea, respiratory difficulty	Bacteria	18(11.25)	13 (9.92)	11(11.70)	42 (10.91)		
Coccidiosis	Reddish diarrhea, loss of appetite	Protozoa	33(20.63)	30 (22.90)	22(23.40)	85 (22.08)		
Fowl Cholera	Greenish diarrhea, discharge from eye, swelling of wattle	Bacteria	13 (8.13) [°]	8 (6.11)	8 (8.51)	29 (7.53)		
Infectious Coryza	Face swelling, discharge from mouth and noise	Bacteria	2 (1.25)	3 (2.29)	1 (1.06)	6 (1.56)		
Fowl Pox	Swelling of eye, become blind, highly communicable	Viral	7 (4.38)	6 (4.58)	5 (5.32)	18 (4.68)		

Table 2. Chicken treating practices, treatment types, access to veterinary services, vaccination practices and distance of veterinary services to farmers' homestead

Variable			Agro-ecology		X ² -test	P-value	
	Lowland n (%)	Midland n (%)	Highland n (%)	Total n (%)			
Chicken Treating practices	• •			, ,	5.46 (ns)	0.062	
Yes	142(88.75)	115(87.79)	79(84.04)	336(87.27)			
No	18 (11.25)	16(12.21)	15(15.96)	49 (12.73)			
Types of Treatment practices					4.67 (ns)	0.172	
Modern	6(3.75)	2 (1.53)	0(0)	8 (2.08)			
Traditional	116 (72.50)	102(77.86)	73(77.66)	291(75.58)			
both	20 (12.50)	11 (8.4)	6 (6.38)	37 (9.61)			
no treatment at all	18 (11.25)	16(12.21)	15(15.96)	49 (12.73)			
Access to veterinary services	, ,	, ,	, ,	, ,	4.201(ns)	0.122	
Yes	136(85)	119(90.8)	87(92.6)	342(88.8)			
No	24(15)	12(9.2)	7(7.4)	43(11.2)			
Vaccination practice		, ,	, ,	, ,	1.406(ns)	0.495	
Yes	1(0.6)	-	-	1(0.3)			
No	159(99.4)	131(100)	94(100)	384(99.7)			
Distance of governmental veterinary	y clinics to farmers' homes	stead	, ,	, ,	123.505(*)	0.00	
<1 km	21(13.1)	1(0.8)	1(1.1)	23(6)			
1-5 km	76(47.5)	24(18.3)	12(12.8)	112(29.1)			
5-8 km	24(15)	29(22.1)	16(17) ´	69(17.9) [′]			
8-10 km	11(6.9)	20(15.3)	14(14.9)	45(11.7)			
>10 km	1(0.6)	45(34.4)	42(44.7)	88(22.9)			

Variable		Agro-ecology					
	Lowland n (%)	Midland n (%)	Highland n (%)	Total n (%)	<u> </u>		
Distance of private veterina	ary clinics to farmers' homestead				5.113(ns)	0.078	
<1 km	3(1.9)	-	-	3(0.8)			
1-5 km	3(1.9)	1(0.8)	2(2.1)	6(1.6)			
5-8 km	1(0.6)	2(1.5)	- '	3(0.8)			
8-10 km	- · · ·	1(0.8)	-	1(0.3)			

Table 3. Traditional farmers' application of modern drugs for treating diseased chickens in Western Zone of Tigray

Medicine Type	Formulation	Application method	N (%)	Diseases treated
Oxytetracycline 20% poultry drug	Powder	Dissolved with water and added to drinking water	62 (16.1%)	Salmonella Pullorum, Coccidiosis, Newcastle disease and fowl pox
Human Tetracycline	Powder	Dissolved with water and added to drinking water	267 (69.4%)	Salmonella Pullorum, Coccidiosis, Newcastle disease and fowl pox
Human Amoxicillin	Powder	Dissolved with water and added to drinking water	197 (51.2%)	Salmonella Pullorum, Coccidiosis, Newcastle disease and fowl pox
Human Chloroquine Tablet	Solid	Dissolved with water and added to drinking water	136 (35.3%)	Salmonella Pullorum, Fowl cholera, Coccidiosis, Newcastle disease and fowl pox
Human Ampicillin	Powder	Dissolved with water and added to drinking water	133 (34.5%)	Coccidiosis, Newcastle disease and fowl pox
Large Animal Prepared Oxytetracycline /leshlesh/	Liquid	Added to drinking water	258 (67.0%)	Salmonella pullorum, Coccidiosis, Newcastle disease and fowl pox

NB: N (%) - indicates number (percentage) of respondents using each drug as a drug of choice

Table 4. Medicinal plants used for treating diseased chickens in Western Zone of Tigray

Local name of plant	Scientific name	Family	Habit	plant parts	Application method	Diseases treated
Lemon	Citrus limon	Rutaceae	Tree	fruit	Extracted juice mixed with little water	Salmonella pullorum, Fowl cholera, Coccidiosis, Fowl
					and then given	typhoid, infectious Coryza, Newcastle disease, Fowl pox
Nim	Azadirachta indica	Meliaceae	Tree	leaf	Fresh leaf chopped and added to	Salmonella pullorum, Fowl cholera, Coccidiosis, Fowl
					drinking water	typhoid, infectious Coryza, Newcastle disease, fowl pox
Shiferaw	Moringa	Moringaceae	Tree	leaf	chopped fresh leaf mixed drinking water	Salmonella pullorum, fowl cholera, Coccidiosis, fowl
	stenopetala				and then given	typhoid, Newcastle disease
Shinfae	Lepidium sativum	Brassicaceae,	Herb	seed	Seed grounded and added to drinking	Salmonella pullorum, Fowl cholera, Coccidiosis, Fowl
		Cruciferae			water	typhoid, Infectious Coryza, Newcastle disease, Fowl pox
Shigurti Keih	Allium cepa	Alliaceae	Herb	Bulb	Crushed bulb and then given	Salmonella pullorum, Fowl cholera, Coccidiosis, Fowl
						typhoid, Newcastle disease, Fowl pox
Shigurti Tsaeda	Allium sativum	Alliaceae	Herb	Bulb	Crushed bulb and then given	Salmonella pullorum, Fowl cholera, Coccidiosis, Fowl
						typhoid, Newcastle disease

Local name of plant	Scientific name	Family	Habit	plant parts	Application method	Diseases treated
Berbere	Capsicum	Solanaceae	Herb	Fruit	Fresh hot pepper chopped & given with	Salmonella pullorum, Fowl cholera, Coccidiosis, Fowl
	frutescens				feed	typhoid, Infectious Coryza, Newcastle disease, Fowl pox
Selit /Sesame	Sesamum indicum	Pedaliaceae	Herb	seed	Sesame seed given as feed	Salmonella pullorum, Fowl cholera, Coccidiosis, Fowl
						typhoid, Newcastle disease
Alqe	Cissus	Vitaceae	climber	All parts	Crushed fresh parts mixed with drinking	Salmonella pullorum, Fowl cholera, Fowl typhoid,
	quadrangularis				water and then given	Infectious Coryza, Coccidiosis
Buna	Coffee arabica	Rubiaceae	Shrub	Fruit	Roasted and powdered coffee mixed	Salmonella pullorum, Fowl cholera, Coccidiosis, Fowl
					with drinking water	typhoid, Infectious Coryza, Newcastle disease, Fowl pox
Eindadie/semok/	Acacia senegal/	Fabaceae	Tree	leaf	Chopped fresh leaf mixed with drinking	Salmonella pullorum, Fowl cholera, Coccidiosis, Fowl
kentib	Acacia mellifera				water and then given	typhoid, Newcastle disease, Fowl pox
Shibti	Phytolacca	Phytolaccacea	Shrub	leaf	Fresh leaf chopped and added to	Salmonella pullorum, Fowl cholera, Coccidiosis, Fowl
	dodecandra	е			drinking water	typhoid, Newcastle disease, Fowl pox
Eikka Talian	Agave sisalana,	Asparagaceae	Herb	All parts	Fresh branch chopped and juice	Fowl cholera and Coccidiosis
	Agave americana				squeezed and collected and then given	
Hafaflo	Cucumis	Cucurbitaceae	climber	All parts	Chopped fresh parts mixed with	Fowl cholera and Coccidiosis
	dipsaceus				drinking water and then given	
Habbi Tselim	Jasminum	Oleaceae	Climber	leaf	Chopped fresh leaf mixed with drinking	Fowl cholera, fowl typhoid and Newcastle disease
	abyssinicum				water and then given	
Geso	Rhamnus	Rhamnaceae	shrub	leaf	Chopped leaves mixed little water,	Fowl cholera, Coccidiosis, fowl typhoid & Newcastle
	prinoides				filtered and then given	disease
Jinjibl	Zingiber officinale	Zingiberaceae	Herb	Rhizome	Crushed rhizome and then given	Coccidiosis, fowl typhoid & Newcastle disease
Chenaadam	Ruta chalepensis	Rutaceae	Herb	leaf	Crushed leaves mixed little water,	Coccidiosis, fowl typhoid & Newcastle disease
					filtered and then given	
Serawer/seraw	Acacia etbaica	Fabaceae	Tree	leaf	Chopped fresh leaf mixed with drinking	Newcastle disease
					water and then given	
Hamba- hambo	Senna singueana	Fabaceae	Shrub	leaf	Chopped fresh leaf mixed with drinking	Newcastle disease, salmonella Pullorum, Coccidiosis
					water and then given	
Habbi	Hagenia	Rosaceae	Tree	leaf	Chopped leaves mixed with water and	Fowl cholera, fowl typhoid and Newcastle disease
	abyssinica				sieved and then given	
Papaya	Carica Papaya	Caricaceae	herb	seed	Drying and grinding seeds and then	Coccidiosis, Newcastle disease
					given	
Ere	Aloe secundiflora	Asphodelaceae	herb	All parts	Juice squeezed and collected and then	Newcastle disease, Coccidiosis, Salmonella pullorum, fowl
					given	typhoid
Tsaeda Kelamitos	Eucalyptus	Myrtaceae	Tree	leaf	Chopped fresh leaves mixed water and	Salmonella pullorum, Fowl cholera, Coccidiosis, Fowl
	globulus				given as drinking water	typhoid, Infectious Coryza, Newcastle disease, Fowl pox

Local name of plant	Scientific name	Family	Habit	plant parts	Application method	Diseases treated
Keih Kelamitos	Eucalyptus	Myrtaceae	Tree	leaf	Chopped fresh leaves mixed water and	Salmonella pullorum, Fowl cholera, Coccidiosis, Fowl
	camaldulensis				given as drinking water	typhoid, Infectious Coryza, Newcastle disease, Fowl pox
Shiguerti Zibie	Kniphofia	Asphodolaceae	Herb	Bulb	Crushed bulb and then given	Salmonella pullorum, Coccidiosis, Newcastle disease and
	isoetifolia					fowl pox
Brtukan	Citrus sinensis	Rutaceae	Tree	Fruits	Extracted juice mixed with little water	Fowl typhoid, Salmonella pullorum, Fowl cholera,
					and then given	Coccidiosis, Newcastle disease
Manderin	Citrus reticulata	Rutaceae	Tree	Fruits	Extracted juice mixed with little water	Salmonella pullorum, Fowl cholera, Coccidiosis, Fowl
					and then given	typhoid, Newcastle disease
Chomer	Ocimum forskolei	Lamiaceae	herb	All parts	Chopped plant mixed water and given	Newcastle disease, Salmonella pullorum, fowl typhoid
				-	as drinking water	

Table 5. Non plant materials used for treating diseased chickens in Western Zone of Tigray

Materials name	Application method	Treated diseases
Table salt	Dissolved with water and given as drinking water	Salmonella pullorum, Newcastle disease, Coccidiosis, Fowl typhoid, fowl cholera, Infectious Coryza, fowl pox
Butter	Painting the eyes and faces of affected chickens	Newcastle disease, fowl cholera, infectious Coryza, fowl pox
Fuel (Benzene)	Painting the eyes and faces of affected chickens	Newcastle disease, fowl cholera, infectious Coryza, fowl pox
Gris	Painting the eyes and faces of affected chickens	Newcastle disease, fowl cholera, infectious Coryza, fowl pox
Human hairs' oils	Painting the eyes and faces of affected chickens	Newcastle disease, fowl cholera, infectious Coryza, fowl pox
Edible Oils	Painting the eyes and faces of affected chickens	Newcastle disease, fowl cholera, infectious coryza, fowl pox

Table 6. Common external parasites of chicken producers in Western Zone of Tigray

Loc al name	Common name	Agro ecology				X ² -test	P-value
		Lowland n (%)	Midland n (%)	Highland n (%)	Total n (%)		
Prevalence of external parasites						2.33(ns)	0.317
Gozguz	Mites	87(54.4%)	70(53.4%)	52(55.3%)	209(54.3%)		
Kumal Derahu	Chicken lice	40(25%)	33(25.2%)	24(25.5%)	97(25.2%) [^]		
Kunchi Derahu	Chicken fleas	24(15%)	19(14.5%)	13(13.8%)	56(14.5%)		
Kurdid Derahu	Chicken tick	9(5.6%)	9(6.9%)	5(5.4%)	23(6.0%)		

Table 7. Medicinal plants used for prevention of red chick mite, lice and fleas of local chicken in Western Zone of Tigray

Local name of plant	Scientific name	Family	Habit	plant parts	Application method
Hitsawits	Calpurnia Aurea	Fabaceae	Shrub Or Small Tree	leaf + stem	Smoking after cleaning the chicken house
Nim	Azadirachta indica	Meliaceae	Tree	leaf	Smoking after cleaning the chicken house and then use as bedding
Mebtie	Acokanthera Schimperi	Apocynaceae	Tree	leaf	Smoking after cleaning the chicken house
Habbi	Hagenia Abyssinica	Rosaceae	Tree	leaf	Smoking after cleaning the chicken house
Akuma	Comparetum species	Comparetum Spp.	Tree	Leaf	Smoking after cleaning the chicken house
Kerets	Osyris Quadripartita	Santalaceae	Shrub	leaf	Smoking after cleaning the chicken house
Alqe	Cissus quadrangularis	Vitaceae	climber	All parts	Smoking after cleaning the chicken house
Hot pepper	Capsicum frutescens	Solanaceae	Herb		Smoking after cleaning the chicken house
Tambok	Croton Macrostachyus	Euphorbiaceae	Tree	leaf +stem	Smoking after cleaning the chicken house
Hamba- hambo	Senna singueana	Fabaceae	Shrub or small tree	leaf and stem	Smoking after cleaning the chicken house
Chimda/Qemida	Clematis Simensis	Ranunclaceae	Tree	leaf	Smoking after cleaning the chicken house
Weyba	Combretum Molle, Combretum Collinum	Combretaceae	Tree	leaf	Smoking after cleaning the chicken house and then use as bedding
Gonok	Dichrostahys Cinerea	Fabaceae	Shrub or small tree	All parts	Smoking after cleaning the chicken house
Atat	Maytenus Obscure, Maytenus Arbutifolia	Celesteraceae	Shrub	leaf and stem	Smoking after cleaning the chicken house
Chewcheway	Cometes abyssinica	Carryphyllaceae	Herb	All parts	Smoking after cleaning the chicken house
sari/saerosaero					and then use as bedding
Tenkeliba	Combretum Fragrans	Combretaceae	Tree	leaf	Smoking after cleaning the chicken house
Chindog	Otostegia Integrifolia	Lamiaceae	Shrub	leaf+ stem	Smoking after cleaning the chicken house
Zibbe	Delberigia melanoxylon	Fabaceae	Tree	leaf	Smoking after cleaning the chicken house
kontefetefe	Petrolobium Stellatusm	Fabaceae	Climber	Leaf	Smoking after cleaning the chicken house and then use as bedding

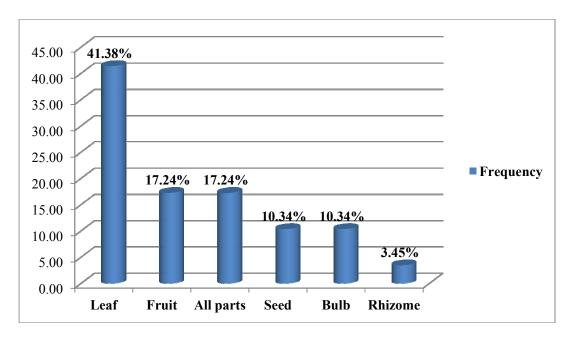


Fig. 2. Parts of the medicinal plants used for treatment of chicken diseases

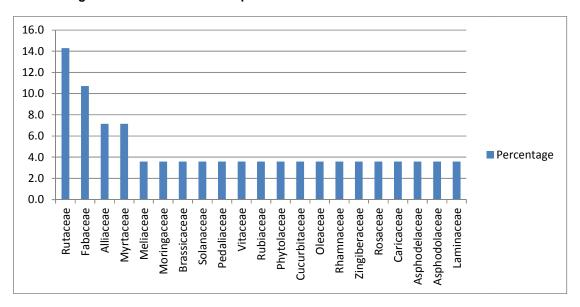


Fig. 3. Plant families used for treatment of chicken diseases

Among the total 43 medicinal plant species identified in this study, 13 species in south Wollo zone of Amhara region by Yalelet et al. [26], 8 species in and around Gondar town by Ayehu and Debebe [30] and 2 species in Enarji Enawga district of East Gojam of Amhara region by Birhan et al. [41]. This implies that the wide use of ethno veterinary traditional remedies in the treatment of diseases of different livestock species in Ethiopia and the presence of diverse Ethnoveterinary knowledge among different

communities of Ethiopia. Rutaceae, Fabaceae, Alliaceae and Myrtaceae were the dominant plant families used for remedy preparations to treat chicken diseases while Fabaceae and Combretaceae were the two most dominant plant families used for prevention of chicken ectoparasites in the study area. This is somewhat similar to the findings of Yalelet et al. [26] who reported that Solanaceae, Rutaceae, Meliaceae and Alliaceae were the main plant families used for treatment of major diseases of

chicken in south Wollo zone of Amhara region. Minyahel Tilahun et al. [46] also reported that *Solanaceae* and *Fabaceae* were the most frequently utilized Ethno veterinary medicine plant families.

The majority of the identified medicinal plant species used for prevention of chicken ectoparasites belong to trees while the identified medicinal plant species used for treatment of chicken diseases belong to herbs in the current study. This may be due to herbaceous' relative better abundance and accessibility in nearby areas as compared to other life forms, which is in

agreement with previous studies conducted in different corners of Ethiopia [41,47,48]. Yigezu et al. [17] also reported that tree was the major life forms of ethno veterinary plant species. In contrast, other studies documented shrubs as the most frequently used life forms in Ethnoveterinary practices [45,49,43]. Most of the Ethnoveterinary practitioners in the study area prefer fresh plant materials to prepare effective and efficient remedies. The use of fresh plant materials for remedy preparations is well documented elsewhere in Ethiopia [41,47,50,51] as most of the bioactive chemicals are retained in fresh plant materials as compared to dry ones.

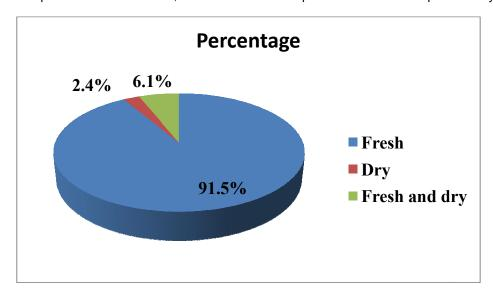


Fig. 4. Conditions of EVM plant species treating chicken diseases

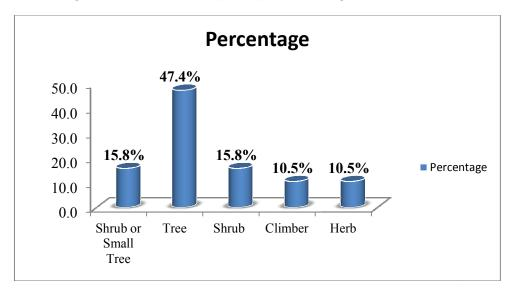


Fig. 5. Growth forms of medicinal plants used for controlling chicken ectoparasites

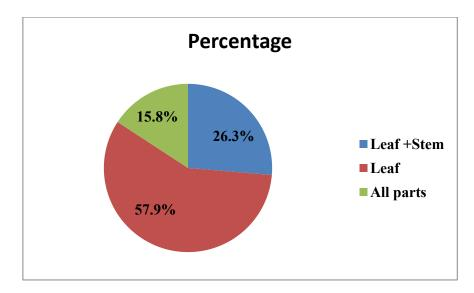


Fig. 6. Parts of the medicinal plants used for controlling chicken ectoparasites

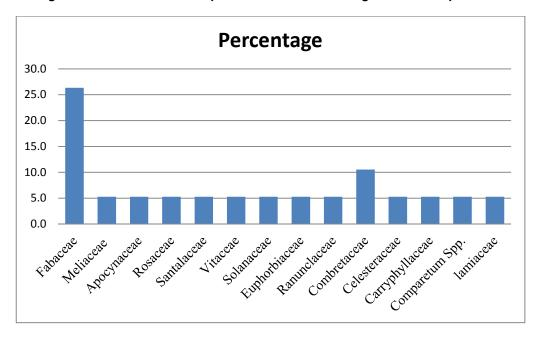


Fig. 7. Plant families used for controlling chicken ectoparasites

Leaf was the most frequently used plant part of the reported medicinal plant preparations in the current study which is in agreement with other results reported previously [17,49,52]. The preference of leaves to other plant parts seems may not cause a plant death and also for the presences of pharmacologically active Phytochemicals which are capable of eliciting the intended biological activity. However, in studies conducted elsewhere in Ethiopia, roots were indicated to be the most frequently sought

plant part to treat livestock diseases [10,41,45,53].

Majority of the respondents confirm that most of the remedies for both chicken diseases and ectoparasites were prepared from fresh plants. This finding was consistent with previous finding [26] which had the largest proportion (78.3%) of the remedy is processed in a fresh form. Many healers believed that fresh preparations are effective in healing the supposed ailment.

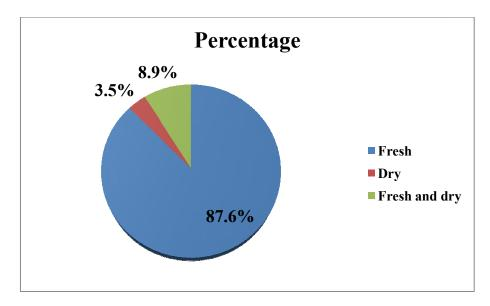


Fig. 8. Conditions of EVM plant species used for controlling chicken ectoparasites

5. CONCLUSION AND RECOMMENDA-TION

The study revealed that Newcastle disease, Salmonella pullorum infection and Coccidiosis were the main poultry diseases devastating chicken production in western zone of Tigray. Chicken producers used Ethnoveterinary plant species, none plant materials, and human and large animal drugs to treat chicken diseases in the study area. 29 medicinal plant species found in 22 plant families were the identified ethno veterinary medicines used for treating mainly Newcastle disease. Salmonella infection, Coccidiosis, fowl typhoid, fowl cholera, fowl pox and infectious Coryza. Rutaceae, Fabaceae, Alliaceae and Myrtaceae were the main plant species families used for treatment of chicken disease in the study area. Herbaceous and trees were the main growth habit of ethno veterinary medicinal plant species identified in the study area. Leaves, fruit and all parts were the most frequently parts of the medicinal plant species used for treatment of chicken diseases.

Chicken mite was the most predominant external parasites that hindered chicken productivity in the study area. Nineteen plant species belonging to 14 families were the identified ethno veterinary plants used for prevention of chicken external parasites through smoking of poultry houses. Fabaceae and Combretaceae were the main plant families used for prevention of chicken external parasites. Trees and leaves were the main growth habit and parts of the ethno

veterinary plants, respectively used for prevention of chicken external parasites.

Further studies are needed to determine the safety, toxicity, standardize dose and efficacy, and to characterize the plant chemical compounds as well as to assess the species composition of the identified chicken disease and external parasites.

ACKNOWLEDGEMENTS

The author acknowledges the financial support from Humera Agricultural Research Center (HuARC) of Tigray agricultural Research Institute (TARI) awarded to Shishay Markos under grant number: 2130206. The author would like to express his appreciation to Mr. Gebrehiwet Gebreb for spending his time in the identification of the scientific names of the medicinal plants. The author also likes to pass his deepest appreciation and heartfelt thanks to doctor Luel Berhe (DVM) for spending his time in the translation of the local names of the identified diseases in to their common names.

COMPETING INTERESTS

Author has declared that no competing interests exist.

REFERENCES

 Besbes B. Genotype evaluation and breeding of poultry for performance under

- sub-optimal village conditions. World poultry Science Journal. 2009;65:260-275.
- Martin H, Frands D, Robyn A. Products and profit from poultry. FAO Diversification Booklet 3. Second Edition. Rural Infrastructure and Agro-Industries Division Food and Agriculture Organization of the United Nations, Rome Italy. 2011;1-14.
- Dolberg F. Review of household poultry production as a tool in poverty reduction with focus on Bangladesh and India. FAO Pro-Poor Livestock Policy Initiative Working Paper No. 6. Food and Agriculture Organizations of the United Nations. Rome; 2003.
- Gueye EF. The role of networks in information dissemination to family poultry farmers. World's Poultry Science Journal. 2009;65:115-124.
- CSA. Agricultural sample survey 2017/18
 [2010 E.C.] Volume II report on livestock
 and livestock characteristics, Federal
 Democratic Republic of Ethiopia, Central
 Statistical Agency; Statistical bulletin
 number 587; 2018.
- Ashenafi H, Eshetu Y. Study on gastrointestinal helminthes of local chickens in Central Ethiopia. Revue de Medecine Veterinaire. 2004;155(10):504-507.
- Tadelle D, Kijora C, Peters KJ. Indigenous chicken ecotypes in Ethiopia: Growth and feed utilization potentials. International Journal of Poultry Science. 2003;2(2):144-152.
- 8. McCorkle CM. An introduction to ethno veterinary research and development. Journal of Ethno Biology. 1986;6:129–149.
- Gidey M, Ameni G. An ethno botanical survey on plants of veterinary importance in two Weredas of Southern Tigray, Northern Ethiopia SINET. Ethiop J Sci. 2003;26:123-136
- Hunde D, Asfaw Z, Kelbessa E. Use and management of ethno veterinary medicinal plants of indigenous people in 'Boosat' Welenchiti area. Ethiop J Biol Sci. 2004; 3:113-132.
- Teshale S, Merga B, Girma A, Ensermu K. Medicinal plants in the ethno veterinary practice of Borena Pastoralists, Southern Ethiopia. Int J Appl Res Vet Med. 2004;4: 303-307.
- 12. Yineger H, Kelbessa E, Bekele T, Lulekal E. Ethno veterinary medicinal plants at Bale mountains national park, Ethiopia. J. Ethnopharmacol. 2007;112(1):55-70.

- Woldegerima B, Abula T, Ragunathan M. Ethno veterinary medicinal plants in Dabat District, western Ethiopia. Pharmacognosy Mag. 2008;4:93–99.
- Etana B. Ethno botanical study of traditional medicinal plants of Goma Wereda, Jima Zone of Oromia Region, Ethiopia. [MSc Thesis], Addis Ababa University; 2007.
- Yirga G, Teferi M, Gidey G, Zerabruk S. An ethno veterinary survey of medicinal plants used to treat livestock disease in Seharti Samre District, Northern Ethiopia. Afr J Plant Sci. 2012;6:113-119.
- Yibrah T. An ethno-veterinary botanical survey of medicinal plants in Kochore district of Gedeo Zone, Southern Nations Nationalities and Peoples Regional State (SNNPRs), Ethiopia. Journal of Scientific and Innovative Research. 2014;3(4):433-445.
- Yigezu Y, Haile D, Yenet W. Ethno veterinary medicines in four districts of Jimma zone, Ethiopia: A cross sectional survey for plant species and mode of use. BMC Vet. Res. 2014;10:76.
- Tekle Y. Study on ethno veterinary practices in amaro special district southern Ethiopia. Med Aromat Plants. 2015;4: 186
- Meskerem A. Major health constraints and ethno-veterinary practices of small scale and backyard chicken production in some selected regions of Ethiopia. Revue Med. Vet. 2017;167(1-2):63-71.
- Cochran WG. Sampling techniques. 2nd
 Ed., New York: John Wiley and Sons, Inc;
 1963.
- Soulsby EJL. Helminthes, arthropods and protozoa of domestic animals. & 7th ed. London: Bailliere and Tindall East Sussex, UK; 1982.
- Meseret M. Characterization of village poultry production and marketing system in Gomma Wereda, Jimma Zone, Ethiopia. MSc. Thesis submitted to the school of graduate of Jimma University, Jimma, Ethiopia; 2010.
- Bogale K. In situ characterization of local chicken eco-type for functional traits and production system in Fogera Woreda, Amhara Regional State. Msc. Thesis Submitted to the School of Graduate of Haramaya University, Haramaya, Ethiopia; 2008
- 24. Hunduma D, Regassa C, Fufa D, Endale B, Samson L. Major constraints and health

- management of village poultry production in rift valley of Oromia, Ethiopia. American-Eurasian J. Agric. Environ.Sci. 2010;9(5): 529-533.
- Mazengia H. Review on major viral diseases of chickens reported in Ethiopia, Journal of Infectious Diseases and Immunity. 2012;4(1):1-9.
- Yalelet W. Wodegebriel, Birhanu Fentahun Abebe, Addisu Tamir. Medicinal plants used by farmers for treatment of major diseases of chicken in South Wollo Zone, Amhara region, Ethiopia. Int. J. Adv. Res. Biol. Sci. 2018;5(10):45-58.
- Adedeji OS, Amao SR, Alabi TJ, Opebiyi OB. Assessment of poultry production system in Ilesha west local government area of Osun State, Nigeria. Sch J Agric Vet Sci. 2014;1(1):20-27.
- Zahradden DI, Butswat SR, Sanusi M, Adamu SA. Characterization of poultry farming in Nigeria: A case study of Taraba State. Cont. J. Anim. Vet. Res. 2010;2:1-8.
- 29. Assefa K, Belay A, Tolosa Z. Study on prevalence of ectoparasites of poultry in and around Jimma town. European Journal of Biological Sciences. 2017;9(1):18-26.
- Firaol T, Dagmawit A, Askale G, Solomon S, Morka D, Waktole T. Prevalence of ectoparasite infestation in chicken in and around Ambo Town, Ethiopia. J. Veterinar Sci Technol. 2014;5:189.
- 31. Belihu K, Mamo A, Lobago F, Ayana D. Prevalence of ectoparasites in backyard local chicken in three agro-ecologic Zones of east Shoa in Ethiopia. Revue Med. Vet. 2010;160:537-541.
- Mekuria S, Gezahegn E. Prevalence of external parasite of poultry in intensive and backyard chicken farm at Wolayta Soddo town, Southern Ethiopia. Vet. World. 2010;3:33-538.
- 33. Sabuni ZA, Mbuthia PG, Maingi N, Nyaga PN, Njagi LW, et al. Prevalence of ectoparasites infestation in indigenous free-ranging village chickens in different agro-ecological zones in Kenya. Livestock Research for Rural Development. 2010; 22(11).
- 34. Lawal JR, Bello AM, Balami SY, Wakil Y, Yusuf ZB, Dauda J, Mshelia ES, Mana HP, Adam MK, Biu AA. Prevalence and economic significance of ectoparasites infestation in village chickens (Gallus gallus domesticus) in Gombe, Northeastern Nigeria, Direct Research

- Journal of Agriculture and Food Sciences. 2016;4(5):94-103.
- Sadiq NA, Adejinmi JO, Adedokun OA, Fashanu SO, Alimi AA, Sofunmade YT. Ectoparasites and haemoparasites of indigenous chicken (*Gallus domesticus*) in Ibadan and environs. Tropical Veterinarian. 2003;21:187-191.
- 36. Mungube EO, Bauni SM, Tenhagen BA, Wamae LW, Nzioka SM, Muhammed L, Nginji JM. Prevalence of parasites of the local scavenging chickens in a selected semi-arid zone of Eastern Kenya. Tropical Animal Health and Production. 2008;40: 101-109.
- Bala AY, Anta SA, Waziri A, Shehu H. Preliminary survey of ectoparasites infesting chicken (*Gallus domesticus*) in four areas of Sokoto Metropolis. Nigerian Journal of Basic and Applied Science. 2011;35:101-126.
- Khan K, Rahman IU, Calixto, ES, Ali N, ljaz F. Ethno veterinary therapeutic practices and conservation status of the medicinal flora of chamla valley, Khyber Pakhtunkhwa, Pakistan. Front. Vet. Sci. 2019;6:122.
- Çağrı ÇS, Gökhan A, Aşkın Y. An ethno veterinary study on plants used in the treatment of dermatological diseases in Central Anatolia, Turkey. Journal of Complementary Medicine Research. 2018; 8(2):71-84.
- Ayehu M, Debebe D. Ethno veterinary medicine knowledge and practices in and around gondar, Ethiopia. International Journal of Public Health, Pharmacy and Pharmacology. 2018;3(1):39-68
- 41. Birhan YS, Kitaw SL, Alemayehu YA, Mengesha NM. Ethno veterinary medicinal plants and practices in Enarj Enawga District, East Gojjam Zone, Amhara Region, Ethiopia. Int J Anim Sci. 2018; 2(1):1-14.
- 42. Romha G, Dejene TA, Telila LB, Bekele DF. Ethno veterinary medicinal plants: Preparation and application methods by traditional healers in selected districts of southern Ethiopia, Veterinary World. 2015; 8(5):674-684.
- 43. Giday M, Teklehaymanot T. Ethno botanical study of plants used in management of livestock health problems by Afar people of Ada'ar District, Afar Regional State, Ethiopia. Journal of Ethno Biology and Ethno Medicine. 2013;9:8.

- 44. Tamiru F, Terfa W, Kebede E, Dabessa G, Roy RK, Sorsa M. Ethno knowledge of plants used in veterinary practices in Dabo Hana District, West Ethiopia. J. Med. Plants Res. 2013;7:2960-2971.
- 45. Lulekal E, Asfaw Z, Kelbessa E, Damme PV. Ethno veterinary plants of Ankober District, North Shewa Zone, Amhara Region, Ethiopia. J. Ethnobiol. Ethnomed. 2014;4:10.
- Minyahel T, Melesse E, Tesfaye S. Plant diversity and Ethno veterinary Practices of Ethiopia: A systematic Review. Evidence-Based Complementary and Alternative Medicine. 2019;1-9.
- Chekole G, Asfaw Z, Kelbessa E. Ethno botanical study of medicinal plants in the environs of Tara-gedam and Amba remnant forests of Libo Kemkem District, northwest Ethiopia. J Ethnobiol Ethnomed. 2015;11:4.
- Teklay A, Abera B, Gidey M. An ethno botanical study of medicinal plants used in Kilte Awulaelo District, Tigray Region of Ethiopia. J Ethnobiol Ethnomed. 2013;9: 65.

- Alebie G, Mehamed A. An ethno-botanical study of medicinal plants in Jigjiga town, capital city of Somali regional state of Ethiopia. Int J Herbal Med. 2016;4:168-175.
- Gebeyehu G, Asfaw Z, Enyew A, Raja N. Ethno botanical study of traditional medicinal plants and their conservation status in Mecha Wereda, West Gojjam Zone of Ethiopia. Int J Pharm & H Care Res. 2014;2:137-154.
- Mekuanent T, Zebene A, Solomon Z. Ethno botanical study of medicinal plants in Chilga District, Northwestern Ethiopia. Journal of Natural Remedies. 2015;15:88-112.
- Eshete MA, Kelbessa E, Dalle G. Ethno botanical study of medicinal plants in Guji Agropastoralists, Bule Hora District of Borena Zone, Oromia Region, Ethiopia. J Med Plant Stud. 2016;4:170-184.
- Tsegaye BA, Seid MA. Ethno botanical survey of traditional medicinal plants in Tehuledere District, South Wollo, Ethiopia. J Med Plants Res. 2011;5:6233-6242.

© 2019 Markos; This is an Open Access article distributed under the terms of the Creative Commons Attribution License (http://creativecommons.org/licenses/by/4.0), which permits unrestricted use, distribution, and reproduction in any medium, provided the original work is properly cited.

Peer-review history:
The peer review history for this paper can be accessed here:
http://www.sdiarticle4.com/review-history/52497